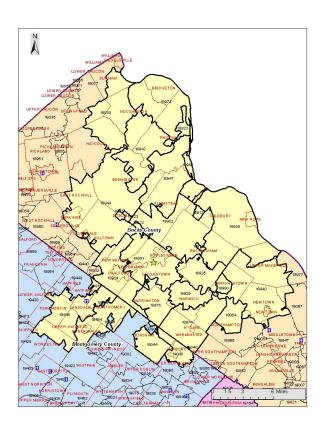


DOYLESTOWN HOSPITAL COMMUNITY HEALTH NEEDS ASSESSMENT



PREPARED FOR:DOYLESTOWN HOSPITAL

PREPARED BY:

PUBLIC HEALTH MANAGEMENT CORPORATION
260 SOUTH BROAD STREET, 18TH FLOOR
PHILADELPHIA, PA 19102

APRIL 2013



TABLE OF CONTENTS

I. Introduction	1
Purpose and Methodology	1
COMMUNITY DEFINITION	
COMMUNITY DEMOGRAPHICS	
EXISTING HEALTH CARE RESOURCES	
II. Process and Methods	13
DATA ACQUISITION AND ANALYSIS	
COMMUNITY REPRESENTATIVES	15
Information Gaps	15
III. FINDINGS	16
HEALTH NEEDS OF THE COMMUNITY	16
HEALTH NEEDS OF SPECIAL POPULATIONS	
IV. UNMET COMMUNITY HEALTH NEEDS	37
UNMET NEEDS AND IDENTIFICATION PROCESS	37

APPENDICES

APPENDIX A: COMMUNITY MEETING ATTENDEES

APPENDIX B: CENSUS TABLES

APPENDIX C: VITAL STATISTICS TABLES

APPENDIX D: HOUSEHOLD HEALTH SURVEY TABLES

APPENDIX E: ASSET MAPS

APPENDIX F: SIGNIFICANCE TABLES



I. INTRODUCTION

PURPOSE AND METHODOLOGY

This report summarizes the results of an assessment of the health status and health care needs of residents of Doylestown Hospital service area. The needs assessment was conducted by Public Health Management Corporation, a private non-profit public health institute. The purpose of the needs assessment is to identify, community health needs so that the hospital can develop strategies and implementation plans that benefit the public, as well as satisfy the requirements of the Affordable Care Act.

This introduction includes a definition of the community assessed in the report, the demographic and socioeconomic characteristics of the residents, and the existing health care resources followed by II. Needs Assessment Process and Methods; III. Findings; and IV. Unmet Needs. Tables, maps, and a list of community members who participated in the needs assessment are included in the Appendices.

Quantitative information from the U.S. Census, Pennsylvania Department of Health vital statistics, and the Southeastern Pennsylvania Household Health Survey was analyzed for the hospital's service area using the Statistical Program for Social Sciences (SPSS). Frequency distributions were produced for variables for multiple years of data so trends over time could be identified and described. The unmet health care needs for this service area were identified and prioritized by comparing the health status, access to care, health behaviors, and utilization of services for residents of the service area to results for the county and state and the Healthy People 2020 goals for the nation. In addition, for Household Health Survey measures, tests of significance were conducted to identify and prioritize unmet needs.

PHMC also collaborated with the participating hospitals to identify individuals living and/or working in the communities in the hospitals' service areas who could provide input to the needs assessment as community members, public health experts, and as leaders or persons with knowledge of underserved racial minorities, low income residents, and/or the chronically ill. (For a list of the names, titles, organizations, and area of expertise of community meeting participants, see Appendix A). The participating hospitals and PHMC worked together to obtain meeting venues, contact potential participants, and encourage attendance. Meeting participants were not compensated. Input from the community meeting participants, including county and local health department officials and public health experts, was used to further identify and prioritize unmet needs, local problems with access to care, and populations with special health care needs.

Qualitative information from the community meetings was analyzed by identifying and coding themes common to participants, and also themes that were unique. The resulting analysis was organized into major topic areas related to health status, access to care, special population needs, unmet needs, and health care priorities.



PUBLIC HEALTH MANAGEMENT CORPORATION QUALIFICATIONS

Public Health Management Corporation (PHMC) is a 501(c)(3) non-profit corporation that was founded in 1972 to address problems in the organization and delivery of health and social services. PHMC is a nonprofit public health institute that creates and sustains healthier communities and envisions a healthy community for all. PHMC uses best practices to improve community health through direct service, partnership, innovation, policy, research, technical assistance, and a prepared workforce.

PHMC's Research and Evaluation Group (REG) was uniquely qualified to provide comprehensive CHNA services to DVHC's not-for-profit member hospitals and facilities. It is the only public health institute in Pennsylvania, has many years' experience collaborating with health care stakeholders, and can facilitate the participation of these diverse groups as required by the ACA. PHMC staff are public health experts who have conducted many CHNAs over the past twenty years for hospitals, health departments, foundations, and other non-profits.

A list of community and population assessments PHMC has completed includes:

- O Philadelphia Health Care Trust Needs Assessment, 2011
- School District of Philadelphia Head Start Needs Assessment, 2010
- Jewish Federation of Greater Philadelphia Older Adult Needs Assessment, 2010
- Main Line Area Older Adults Needs Assessment, 2010
- William Penn Foundation Youth Development Initiative Population Studies, 2006, 2008, 2010
- National Nursing Centers Consortium Northeast Philadelphia Needs Assessment, 2009
- Latino Youth Needs Assessment, 2009
- National Children's Study Montgomery County Vanguard Center Needs Assessment, 2008
- Planned Parenthood of Bucks County LGBTQ Needs Assessment, 2007
- o Project HOME North Philadelphia Needs Assessment, 2006
- Children's Hospital of Philadelphia Early Head Start Needs Assessment, 2003 and 2006
- Philadelphia Corporation for Aging Older Adults Needs Assessment, 2004
- North Penn (Montco) Community Health Special Populations Needs Assessment, 2003
- North Penn (Montco) Community Health Needs Assessment, 2002
- o Brandywine Health Foundation Community Needs Assessment, 2002
- Philadelphia Chinatown Health Needs Assessment, 2001
- Philadelphia Latino Community Health Needs Assessment, 2001
- Burlington County, NJ Homeless Veterans Needs Assessment, 2001
- Phoenixville Community Health Foundation Special Populations Needs Assessment, 2000
- American Red Cross (SEPA Chapter) Needs and Impact Assessments, 1999
- o Berwick, Pennsylvania Community Health Needs Assessment, 1999
- East Parkside Needs Assessment, 1999
- Phoenixville Community Health Foundation Needs Assessment, 1999
- City of Philadelphia Office of Housing and Community Development Elderly Housing Needs Assessment, 1997
- Presbyterian Foundation Assisted Living Assessment of West Philadelphia, 1997
- o Five County (NJ) Elderly Health Needs Assessment, 1997
- Suburban Camden County Health Needs Assessment, 1997
- Bucks County Community Health Needs Assessment Quantitative Analysis, 1994; Update, 1997
- o Cumberland, Gloucester, and Salem Counties Health Needs Assessments, 1996



- Presbyterian Foundation Assisted Living Assessment of South and North Philadelphia, 1996
- Montgomery County Health Department Maternal and Child Health Needs Assessment quantitative data analysis, 1996
- Haddington Area Needs Assessment, 1996
- o Partnership for Community Health in the Lehigh Valley implementation phase, 1996
- Delaware Valley Health Care Council Regional Health Profile, 1996
- O City of Camden Needs Assessment, 1996
- o Paoli Memorial Hospital Needs Assessment, 1994
- Northeast Philadelphia Partnership for a Healthier Community qualitative data analysis, 1994
- O Misericordia Hospital Community Health Needs Assessment 1993
- Crozer-Keystone Health System, Delaware County Needs Assessment quantitative data analysis, 1993
- Chester County Title V Maternal and Child Health Needs Assessment 1993
- o Chester County Maternal and Child Health Consortium Needs Assessment 1993
- O Bucks County Title V Maternal and Child Health Needs Assessment 1993

PHMC's CHNA qualifications also include the Southeastern Pennsylvania Community Health Data Base (www.CHDBdata.org), which provides an unmatched set of information on local community health needs that can be used to develop focused findings supported by reliable data. These data can also be used in developing priorities and rationales for strategic plans that are ACA compliant.

The biennial SEPA Household Health Survey collects information on more than 13,000 residents (children, adults, and seniors) living in the five-county SEPA region. The survey is the longest running community health survey in the United States, as well as the largest regional surveys of its kind. REG staff Francine Axler and Lisa R. Kleiner are the co-directors of the community health needs assessment.

Francine Axler, Senior Research Associate. Since 1989, Francine has been actively involved in the field of public health and health promotion, specifically in the collection and dissemination of health status, health behaviors, and utilization of health services data for residents of Southeastern Pennsylvania. Francine is particularly focused on teaching health and human service providers how to utilize community level health data to develop needed, effective and targeted health promotion programs for vulnerable populations. Francine directs PHMC"s Community Health Data Base. She has a degree in sociology and a graduate degree in public health education.

Lisa Kleiner, Senior Research Associate. For the past twenty-five years, Lisa has worked on a broad range of evaluation, research, and technical assistance projects. Lisa has conducted and coordinated over 25 population and community needs assessments focusing on older adults, racial/cultural minorities, persons with behavioral health needs, homeless families, maternal and child health and other at-risk groups and communities. In addition to this expertise, Lisa has provided training and technical assistance to over 200 organizations to enable them to build their capacity to define and measure program outcomes and impact, tailoring the technical assistance to the specific needs of the organization and staff. Lisa has a law degree and a graduate degree in social work.



COLLABORATIVE PROCESS

In February 2011, Delaware Valley Healthcare Council of HAP (DVHC), the membership association for hospitals in the five-county region of southeastern Pennsylvania, established a Community Health Needs Assessment Workgroup to assist hospitals in:

- Understanding Affordable Care Act (ACA) requirements and Internal Revenue Service guidance around community health needs assessments.
- Identifying the best resources, tools, and services for conducting needs assessments.

The Workgroup consisted of representatives from the following collaborating hospitals, health systems, and organizations:

Collaborating Organizations					
Abington Health					
Aria Health					
Bucks County Health Improvement Partnership					
The Children's Hospital of Philadelphia					
Crozer-Keystone Health System					
Einstein Healthcare Network					
Holy Redeemer					
Jefferson Health System					
Magee Rehabilitation Hospital					
Main Line Health					
Mercy Health System of SEPA					
Penn Medicine (UPHS)					
St. Mary Medical Center					
Temple University Health System					

The 24-member workgroup included representatives from 13 hospitals and health systems representing 35 (70 percent) of 48 DVHC-member not-for-profit hospital facilities in Bucks, Chester, Delaware, Montgomery, and Philadelphia Counties. The group held a series of meetings to review ACA requirements with policy experts from the American Hospital Association and consider the types of resources that might be needed to conduct needs assessments.

Under the workgroup's guidance, DVHC developed a scope of work to define the research services and other resources which hospitals might need to assist them in conducting community health needs assessments. Based on the scope of work, DVHC issued a request for proposal to identify highly qualified research partners who could support hospitals in conducting needs assessments.

After a rigorous evaluation process that included extensive input from workgroup members, Public Health Management Corporation (PHMC) was selected as the most appropriate research partner. PHMC's selection was due in part to their Community Health Data Base's in-depth, zip-code-level health



information for the five-county region. In addition, many hospitals are familiar with this resource and are or have been database subscribers.

With direction and guidance from the workgroup, DVHC and PHMC then collaborated to develop the overall approach to conducting needs assessments for hospitals wishing to participate in the program. Twenty-seven DVHC member facilities participated in the program, as listed below.

Abington Memorial Hospital

Lansdale Hospital

The Children's Hospital of Philadelphia

Crozer-Chester Medical Center

Delaware County Memorial Hospital

Springfield Hospital

Taylor Hospital

Doylestown Hospital

Eagleville Hospital

Einstein Medical Center Philadelphia

Einstein Medical Center Elkins Park

Einstein Medical Center Montgomery

MossRehab

Belmont Behavioral Health Center for

Comprehensive Treatment

Grand View Hospital

Holy Redeemer Hospital

Mercy Fitzgerald Hospital

Mercy Philadelphia Hospital

Mercy Suburban Hospital

Nazareth Hospital

St. Mary Medical Center

Temple University Hospital

Jeanes Hospital

Fox Chase Cancer Center

Episcopal Hospital

Hospital of the University of Pennsylvania

Pennsylvania Hospital

Penn Presbyterian Medical Center

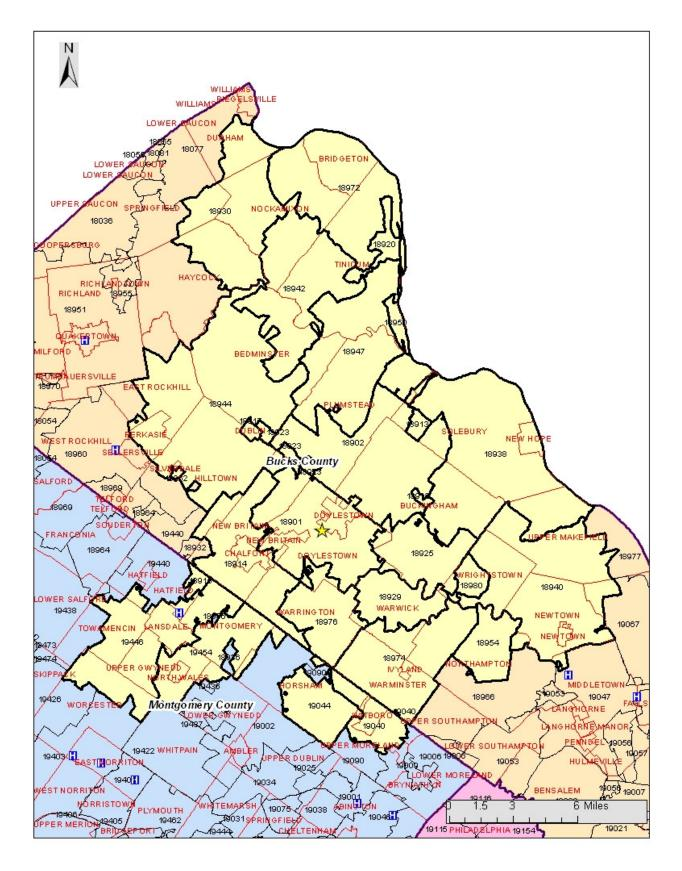
COMMUNITY DEFINITION

Doylestown Hospital is located in Bucks County, Pennsylvania. The hospital's service area (2010 Pop. 361,800¹) was defined as the community for the purposes of this assessment. The service area includes the following ZIP codes in Bucks and Montgomery Counties, Pennsylvania:

	Doylestown Hospital												
Ī	18913,	18933,	18902,	18923,	18949,	18926,	18921,	18901,	18912,	18963,	18947,	18950,	18920,
	18972,	18928,	18914,	18934,	18938,	18916,	18925,	18953,	18942,	18917,	18931,	18911,	19454,
	18915,	18927,	18962,	18944,	19455,	19446,	18940,	18943,	18946,	18980,	18956,	18530,	18930,
	19040,	18974,	18976,	19044,	18929,	18954							

¹ Source: Nielsen-Claritas Pop-Facts Database and 2010 U.S. Census.







COMMUNITY DEMOGRAPHICS

This report includes a description of demographic and socioeconomic characteristics of the residents of Doylestown Hospital's service area, as these characteristics are strong indicators of access to health care and good health. (See Appendix D for Household Health Survey tables)

Population

The total population of Doylestown Hospital's service area increased to approximately 361,800 residents in 2010 from 334,300 residents in 2000.

• The service area's population is predicted to continue increasing in 2013 (to 366,100 residents) and 2018 (to 372,400 residents).

Demographic Characteristics

<u>Age</u>

In the Doylestown Hospital service area, nearly one-quarter of residents are between the ages of 0-17 (24%), more than three in ten are 18-44 (31%), more than three in ten are 45-64 (31%), and 15% are 65 or older.

- When comparing to 2000, the service area saw a decrease in the percentage of younger residents (those ages 0-17 and 18-44), and an increase in the percentage of older residents (those ages 45-64 and 65 and older).
- The trend toward an aging population in the service area is expected to continue through
- Age group population percentages in the Doylestown Hospital service area are comparable to those of Bucks County.
- Compared with Pennsylvania as a whole, the hospital's service area has a lower percentage of adults age 18 to 44 and a higher percentage of residents ages 45-64.

Gender

Approximately 49% of the service area's population is male and 51% is female; these percentages are projected to remain static through 2018 and are comparable to the gender breakdown of Bucks County as well as Pennsylvania.

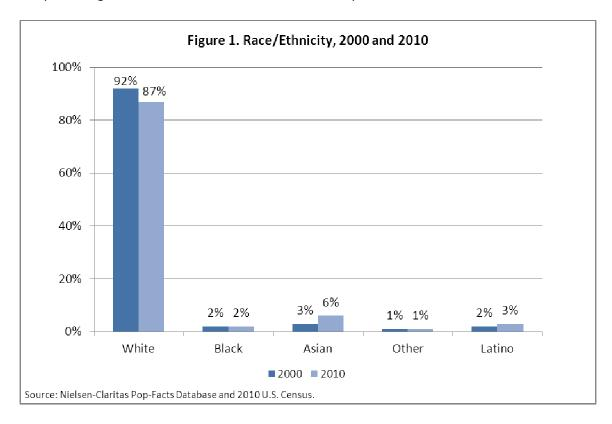
Race/Ethnicity

In Doylestown Hospital's service area, the majority of residents identify as White (87%), 6% identify as Asian, 3% identify as Latino, 2% identify as Black, and 1% identify as an "other" race/ethnicity.

- The service area saw some changes in the racial/ethnic identity of its population from 2000 (Figure 1).
- The percentage of non-White residents is projected to continue to increase slightly in 2013 and 2018, while the percentage of White residents continues to decrease slightly.
- In comparison to Bucks County, the service area has a slightly higher percentage of Asian and Latino residents, and a smaller percentage of Black residents.



• Overall, the service area has a lower percentage of Black and Latino residents and higher percentage of White and Asian residents when compared with the state as a whole.



Latino Origin

Doylestown Hospital's service area small Latino population, approximately 2% of residents identify as Latino.

- Latino residents most commonly identified as Puerto Rican.
- The Latino population in the service area is estimated to increase slightly through 2018.
- The breakdown of specific origin among the Latino population in the service area is comparable to that of Bucks County as a whole.

Asian Origin

In Doylestown Hospital's service area, approximately 6% of residents identify as Asian.

- Asian residents most commonly identified as Indian and Chinese.
- Aside from a slight increase in the Indian population, no anticipated changes are estimated for 2013 or 2018 for the hospital's service area.
- Population percentages of residents of Asian origin are comparable between the service area, Bucks County, and the commonwealth of Pennsylvania as a whole.



Language Spoken at Home

The majority of residents in the Doylestown Hospital service area speak English at home (90%), while 3% speak an Asian language, 2% speak Spanish, and 5% speak an "other" language.

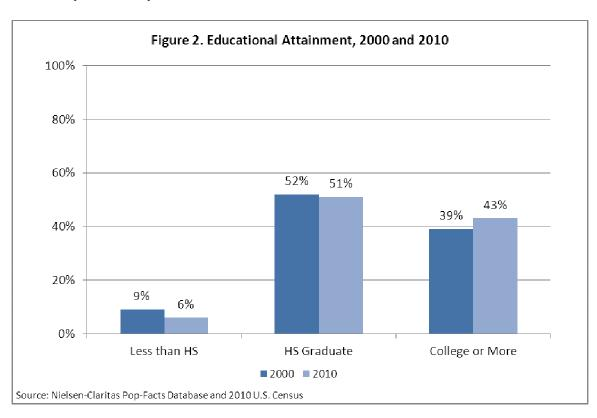
• The distribution of languages spoken in the home among residents in the service area largely reflects the languages spoken in Bucks County and the state as a whole, although the percentage of residents who speak Spanish in the service area is slightly lower than the percentage in Pennsylvania as a whole.

Socioeconomic Indicators

Education

In Doylestown Hospital's service area, fewer than one in ten residents have less than a high school degree (6%), more than half have a high school diploma (51%), and more than four in ten have a college degree or more (43%).

- The service area saw some improvement in educational attainment from 2000 (Figure 2).
- Educational attainment in the Doylestown Hospital service area is higher than in both Bucks County and Pennsylvania as a whole.





Employment

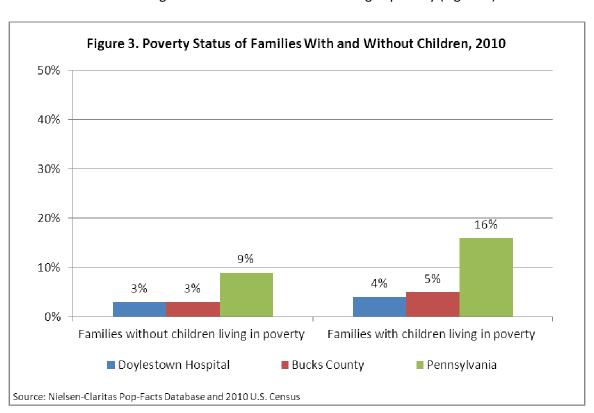
Approximately 96% of the service area's residents are employed and 4% are unemployed.

- The percentage of those who are unemployed is projected to rise to 7% in 2013.
- Employment percentages in the service area reflect those of residents in Bucks County as a whole.
- In comparison with the state of Pennsylvania, the service area has a higher percentage of employed residents.

Poverty Status

When looking at poverty status, **3% of families without children and 4% of families with children are** living in poverty in Doylestown Hospital's service area.

- Both of these percentages increased slightly from 2000 and the percentage of families with children living in poverty is projected to increase in 2013 and 2018.
- Similar to other socio-economic factors presented, the service area has comparable percentages of families who are living in poverty (both families with and without children) when compared with Bucks County.
- Compared with the state, however, the service area has lower percentages of both families without children living in and families with children living in poverty (Figure 3).

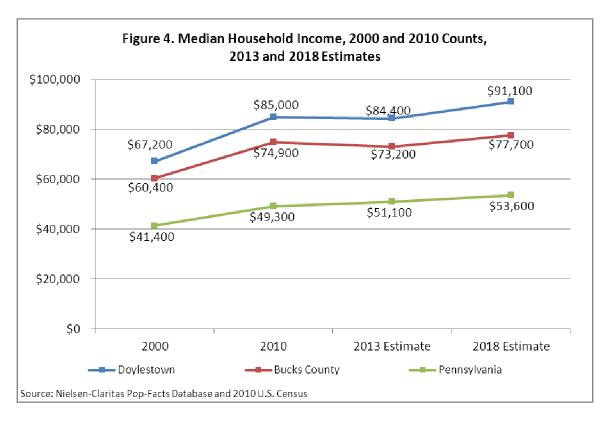




Median Household Income

The 2000 median household income in the service area was approximately \$67,200, which increased to around \$85,000 in 2010.

- An increase in the median household income is projected by 2018.
- The median household income in the service area is higher than that of Bucks County, and substantially higher than that of Pennsylvania as a whole (Figure 4).



Home Ownership

More than one-fifth of Doylestown Hospital's service area residents rent their home (22%) and more than three-quarters own their home (78%).

• The percentage of residents who own their home in the service area is comparable with that of Bucks County and is higher than that of the state as a whole.



EXISTING HEALTH CARE RESOURCES

The existing health and social services in the service area, and for Southeastern Pennsylvania (SEPA), were inventoried for this report. Information on health and social services was obtained by internet searches and from the Yellow Pages. Health services included acute care general hospitals; inpatient psychiatric hospitals and long-term psychiatric facilities; and rehabilitation hospitals. Skilled and intermediate care nursing facilities were included in the resources list but not identified on the maps. Health services also included community health centers and clinics, urgent care centers, and state, city, and county health department service locations. Existing social services which were inventoried included: food pantries, WIC centers, farmer's markets, and soup kitchens; community outpatient mental health and mental retardation services; senior services; social work services; homeless and domestic violence shelters; and YMCA's. These existing health care and social service resources are shown on Maps 1 and 2 of the hospital's service area and for Bucks County in Maps 3 and 4 in Appendix E.



II. PROCESS AND METHODS

The steps in the needs assessment process were defining the community; identifying existing primary and secondary data and data needs; collecting primary and secondary data; analyzing data; and preparing a written narrative report. The data acquisition and analysis are described in more detail below.

DATA ACQUISITION AND ANALYSIS

Primary and secondary and quantitative and qualitative data were obtained and analyzed for this needs assessment. Obtaining information from multiple sources, known as triangulation, helps provide context for information and allows researchers to identify results, which are consistent across more than one data source.

Data Sources and Dates

Quantitative information for this needs assessment was obtained from sources listed below for the most recent years available.

Community Health Needs Assessment Data Sources

Data Source	Dates
U.S. Census of Population and Housing	2000, 2010
Claritas, Inc. Pop-Facts	2013, 2018
Pennsylvania Department of Health	2005-2008
PHMC Southeastern Pennsylvania Household Health Survey	2010, 2012

PHMC Southeastern Pennsylvania Household Health Survey

The 2012 Southeastern Pennsylvania Household Health Survey questionnaire examines health status, utilization of and access to health care among adults and children in the five county area including Bucks, Chester, Delaware, Montgomery and Philadelphia counties. The survey includes many questions which have been administered and tested in national and local health surveys, including items from instruments developed by the following organizations: the National Center for Health Statistics (NCHS) for the National Health Interview Survey (NHIS), The Behavioral Risk Factor Surveillance System (BRFSS), The California Women's Health Survey, The Social Capital Community Benchmark Survey (Kennedy School of Government, Harvard University) and The Survey on Childhood Obesity (Kaiser Family Foundation/San Jose Mercury News).

The 2012 Household Health Survey was conducted through telephone interviews with people 18 years of age and older living in 10,018 households in Southeastern Pennsylvania. All telephone households within Bucks, Chester, Delaware, Montgomery and Philadelphia counties were eligible to be selected for the sample, as were cell phone users. Households in each of the five counties were selected to guarantee representation from all geographic areas and from all population subgroups. When needed, the interviews were conducted in Spanish. A total of 764 interviews were conducted with adults



residing in the service area, including 183 adults age 60 and older and 244 households with a selected child under the age of 18.

The 2012 Southeastern Pennsylvania Household Health Survey was administered for PHMC by Social Science Research Solutions, Inc. (SSRS), a research firm in Media, Pennsylvania, between May and September 2012. All interviews were administered by telephone. Most households (8,009 total) were contacted on home phones ("landlines") using a computerized Random Digit Dialing (RDD) methodology so that households with unpublished numbers and residents who had recently moved would be included in the sample. A total of 2,009 cell phone interviews were conducted with adults in the five county area. Cell phone respondents received the same survey questionnaire as landline respondents.

The sample for this study was drawn from all telephone households in the five counties. The final sample of interviews is representative of the population in each of the five counties so that the results can be generalized to the populations of these counties. Within each selected household, the Last Birthday Method was used to select the adult respondent for the interview (with the exception of the cell phone sample). In households with more than one eligible adult, the adult who last had a birthday was selected as the adult respondent. In households with children, the person under age 18 who most recently had a birthday was selected for the child interview. The survey incorporates over-samples of people ages 60-74 and 75 and older to provide a sufficient number of interviews for separate analyses of the responses of people in these subgroups.

U.S. Census

This report includes data on the population of Doylestown Hospital service area, Bucks County, and the state along with socio-demographic and socioeconomic characteristics for the years 2000, 2010, 2013 and 2018. Data from the 2000 U.S. Census, the 2010 American Community Survey, and the Nielsen-Claritas Pop-Facts Database were also used. The Nielsen-Claritas Pop-Facts Database uses an internal methodology to calculate and project socio-demographic and socioeconomic characteristics for noncensus years, relying on the U.S. Census, the Current Population Survey, and the American Community Survey.

Vital Statistics

The most recent information on births, birth outcomes, deaths, and reportable diseases and conditions for residents of the hospital service area and Bucks County was obtained from the Pennsylvania Department of Health, Bureau of Health Statistics and Research. Four year (2005-2008) annualized average rates for natality and mortality were calculated by PHMC. Mortality rates were age-adjusted using the Direct Method and the 2000 U.S. standard million population. The most recent (2010) morbidity information was also obtained from the state Department of Health, and rates were calculated by PHMC. Morbidity information, including information on HIV and AIDS cases, is not available at the ZIP code level and, therefore, rates are presented for the county only. The denominators for all 2005-2008 vital statistics rates for the county and state were interpolated from the 2000 and 2010 U.S. Census. The number of women ages 15-44 and the number of adolescents ages 10-17 were also interpolated from the 2000 and 2010 US Census.



COMMUNITY REPRESENTATIVES

Information on the health status and health care needs of the residents of the hospital service area was collected through community meetings with residents, public health representatives, service providers, and advocates knowledgeable about community health. The meetings were guided by a set of written questions. The meetings were held at Doylestown Hospital, 595 West State Street, Doylestown, PA on August 21, 2012 and Lansdale Hospital 100 Medical Campus Drive, Lansdale, PA on June 6, 2012. (For a list of participants names, titles, and affiliations, please see Appendix A).

INFORMATION GAPS

Quantitative data for socioeconomic and demographic information, vital statistics, and health information was available at the ZIP code cluster level for the service area. To fill potential gaps in information, these data were supplemented by detailed information about the service area obtained from community meetings.

The next section, III. Findings, summarizes the results of the needs assessment process.



III. FINDINGS

HEALTH NEEDS OF THE COMMUNITY

The health of a community can be assessed by comparing birth outcomes, self-reported health status and health conditions, communicable disease rates, self-reported health concerns and perceptions, and mortality rates to statewide indicators and Healthy People 2020 goals for the nation.

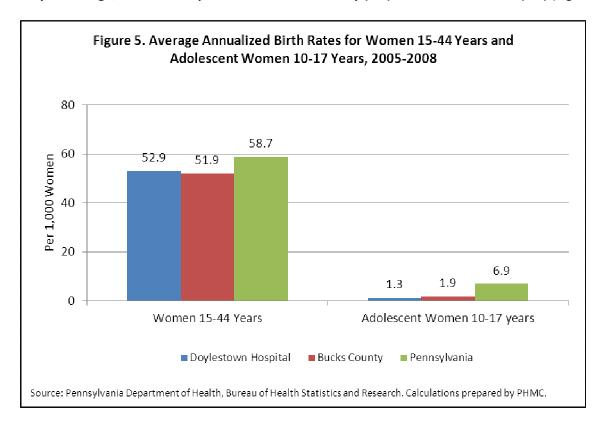
Birth Rate

There is an average of more than 3,500 births annually to women in Doylestown Hospital's service area (See Appendix C for the Vital Statistics Tables).

- The birth rate in the service area (52.9 per 1,000 women 15-44 years of age) is similar to the Bucks County rate (51.9), but lower than the state rate (58.7) (Figure 5).
- Within the service area, Latina women have the highest birth rate (111.6), while White women have the lowest birth rate (49.2). In general, the racial and ethnic birth rates are generally comparable in the service area compared with women in the county and state.

Teenage pregnancy has been associated with a number of negative birth outcomes, including prematurity and low birth weight, making it an important outcome to track.

• In Doylestown Hospital's service area, the adolescent birth rate is 1.3 per 1,000 women 10-17 years of age, which is comparable with Bucks County (1.9) and below the state (6.9) (Figure 5).

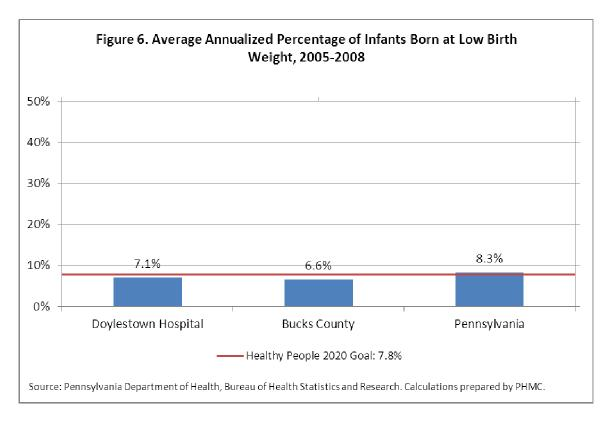




Low Birth Weight

Low birth weight infants (<2,500 grams or 5lbs 8 oz.) are at greater risk for dying within the first year of life than infants of normal birth weight.

- In Doylestown Hospital's service area, 7.1% of infants are low birth weight. This percentage is comparable with Bucks County (6.6%) and the state (8.3%); additionally, this percentage is within the Healthy People 2020 target goal (7.8% or lower) (Figure 6).
- In the service area, the percentage of low birth weight infants is highest for Black infants (10.9%) and lowest for White infants (6.7%). In general, these percentages are comparable with county and state percentages.



Infant Mortality Rate

In Doylestown Hospital's service area, every year an average of 14 infants die before their first birthday, or 3.9 infant deaths per 1,000 live births.

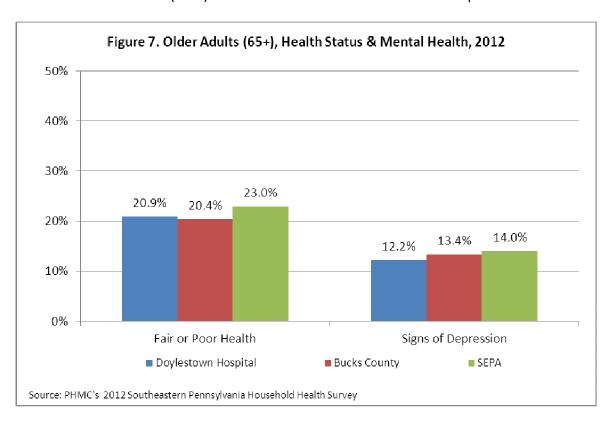
 The service area's infant mortality rate is comparable with the Bucks County rate (4.4), lower than the state rate (7.5), and has met the Health People 2020 target goal of 6.0 infant deaths per 1,000 live births. A small number of infant deaths in the service area preclude further analyses by race and ethnicity.



Self-Reported Health Status

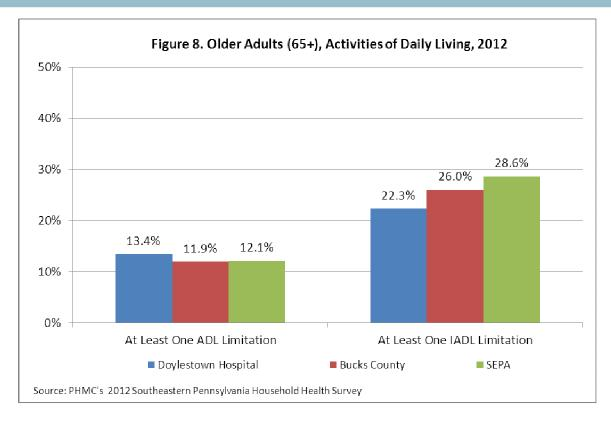
Self-reported health status is one of the best indicators of the population health. This measure has consistently shown to correlate very strongly with mortality rates. ² In the Doylestown Hospital primary service area, **the majority (87.0%) of adults rate their health as excellent, very good or good** (See Appendix D for Household Health Survey Tables). **However, a sizable percentage (13.0%) of adults is in fair or poor health, representing 36,800 adults.** This percentage of adults in fair or poor health is comparable with that of Bucks County (13.6%), lower than the statewide average³ (16.8%), and lower than the percentage for the SEPA region as a whole (16.1%).

- o Among older adults in the service area, 20.9% are in fair or poor health; this percentage represents 12,400 adults 65 years of age and older. The percentage of older adults in fair or poor health has increased considerably since 2010 from 14.7% (Figure 7).
- o Nearly one-quarter (22.3%) of older adults have at least one instrumental activities of daily living limitation and one in seven (13.4%) has at least one activities of daily living limitation (Figure 8).
- o Less than 2% (1.6%) of children in the service area are in fair or poor health.



² Idler EL, Benyamini Y. Self-Rated Health and Mortality: A Review of Twenty-Seven Community Studies. *Journal of Health and Social Behavior*.1997; 21-37.

³2011 Behavioral Risks of Pennsylvania Adults, PA Department of Health.

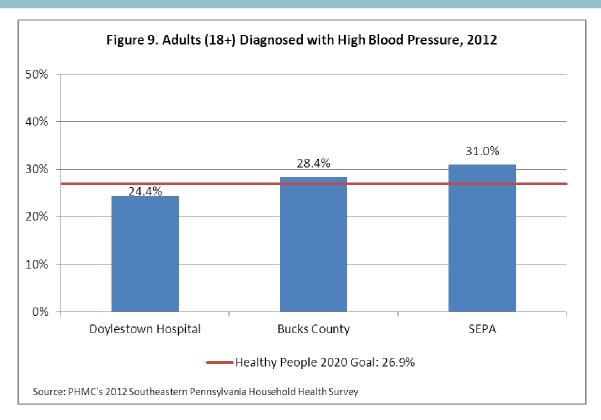


Health Conditions

High blood pressure, diabetes, asthma, cancer, and mental health conditions are common illnesses that require ongoing care. In the service area:

• One-quarter (24.4%) of adults have been diagnosed with high blood pressure; this represents 68,000 adults. This percentage has slightly decreased from 26.7% in 2010 and now meets the Healthy People 2020 goal of 26.9% of adults with high blood pressure. In Pennsylvania, three in ten (31.0%) adults have high blood pressure. The percentage of adults in the service area with high blood pressure is lower than for Bucks County (28.4%) and the region as whole (31%) (Figure 9).

⁴2009 Behavioral Risks of Pennsylvania Adults, PA Department of Health.

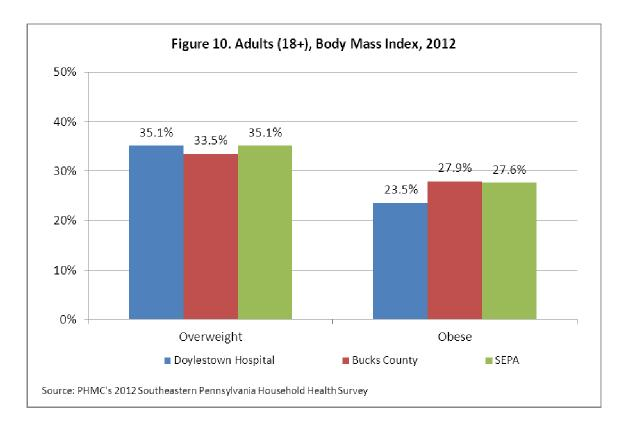


- Nearly one in ten (9.0%) adults in the service area has been diagnosed with diabetes; this
 percentage represents approximately 25,500 adults and is similar to the statewide percentage
 of 9.5% of adults diagnosed with diabetes.⁵ The percentage of adults in the service area with
 diabetes is lower than for the region as a whole (12.4%).
- One in seven (14.4%) of adults in service area have asthma. This percentage is higher than for Pennsylvania (12.9%)⁶ but is lower than for SEPA (16%) and Bucks County.
- Ten percent (10.2%) of adults in the service area have had cancer at some point in their lives, representing 28,800 adults. The percentage of adults who ever had cancer is comparable with Bucks County (10.8%) but higher compared with SEPA (8.7%).
- Nearly one-quarter (23.5%) of adults in the service area are obese and more than one-third (35.1%) of adults are overweight. The percentages of adults who are obese or overweight statewide are slightly higher (28.6% and 36.0%, respectively). The percentage of adults in the service area who are obese has increased since 2010 from 18.4% to 23.5% in 2012. The Healthy People 2020 goal for adult obesity is 30.6% (Figure 10).
 - 12.0% of children in the service area are obese and 20.0% are overweight. The percentage of obese children in the service area is higher than for SEPA as a whole (18.2%). The percentage of overweight children in the service area has increased from 16.2% in 2010 to 20.0% in 2012.

⁵2011 Behavioral Risks of Pennsylvania Adults, PA Department of Health.

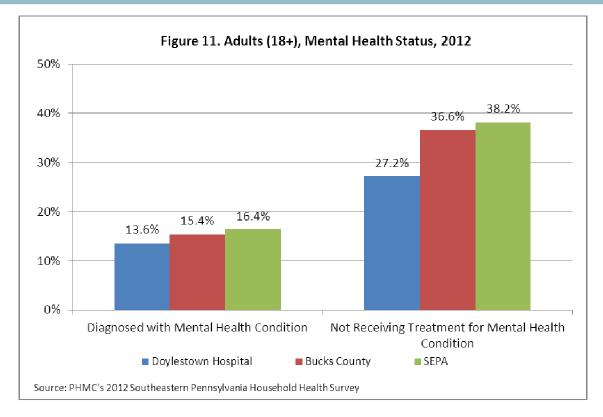
⁶2011 Behavioral Risks of Pennsylvania Adults, PA Department of Health.

²⁰¹¹ Behavioral Risks of Pennsylvania Adults, PA Department of Health.



- One in seven (13.6%) adults in the service area has been diagnosed with a mental health condition; this percentage represents 38,500 adults. Of those with a mental health condition, more than one-quarter (27.2%) is not receiving treatment for the condition (Figure 11).
 - One in eight (12.2%) older adults in the service area has signs of depression, which is defined as having four or more depression symptom on a ten-item scale. This percentage is lower than for Bucks County (13.4%) and the region as a whole (14%).
 - Approximately 15,100 adults (5.4%) in the service area are in recovery for a substance abuse problem.



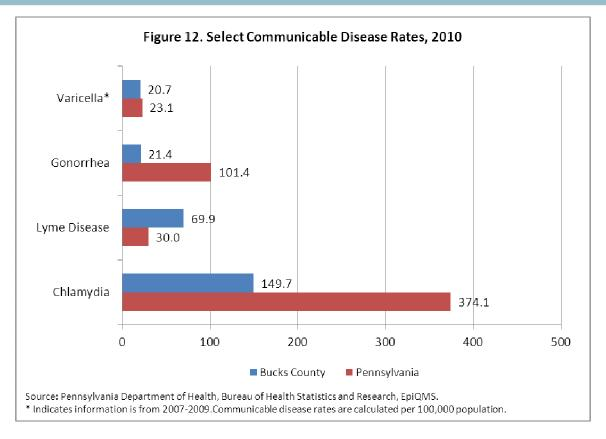


During community meetings, community members stated that the need for mental health services in the area was not being adequately met. They mentioned the lack of information for health care providers on where and how to refer individuals with mental health issues for both in- and outpatient services. Community members also described an underlying issue of depression in the area and a lack of places to receive screenings or low cost treatment. Finally, community members stressed the need for integrating mental and behavioral health into primary care.

Communicable Diseases

The communicable disease rate for Lyme Disease in Bucks County is higher than state rates while county rates for varicella (chicken pox), chlamydia, and gonorrhea are lower compared with state rates (Figure 12). The county rates for chronic Hepatitis B, tuberculosis, and pertussis (whooping cough) are generally comparable to the state rates.



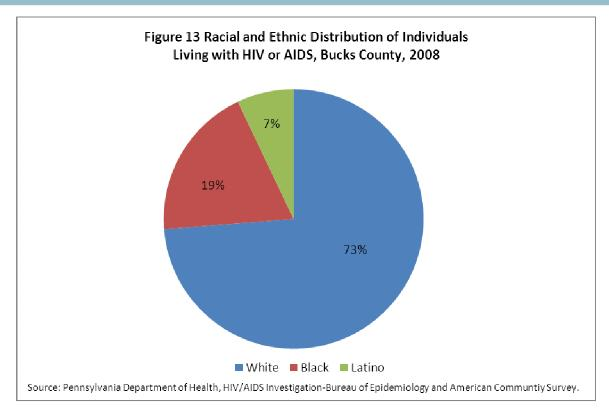


HIV and AIDS

In Bucks County, there are 582 individuals who are living with HIV, including AIDS, representing a prevalence rate of 93.6 cases per 100,000 population. This prevalence rate is far below the state's rate of 244.9 cases per 100,000 population.

- Among Bucks County residents who are living with HIV or AIDS, more than eight in 10 (82%) are men.
- Nearly three-quarters (73%) are White, one-fifth (19%) are Black, and 7% are Latino (Figure 13).



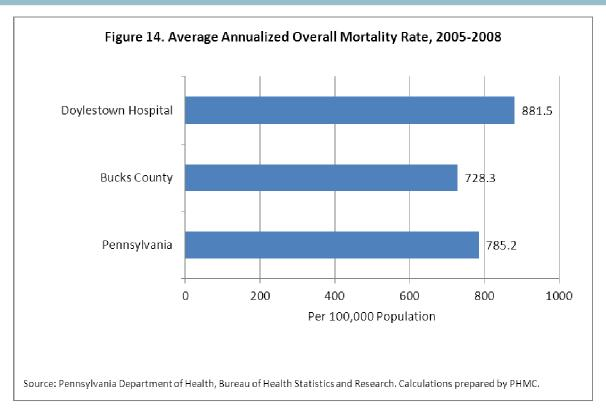


Overall Mortality

The overall death rate in Doylestown Hospital's service area (722.4 deaths per 100,000 population) is below the Bucks County rate (728.3) and the state rate (785.2) (Figure 14).

- Cancer is the leading cause of death in the service area (171.9), as well as in Bucks County (172.6), while heart disease is the leading cause of death in the state (203.2).
- The other four leading causes of death in the service area are heart disease (163.7), stroke (49.5), lung cancer (45.0), and female breast cancer (24.4).
- The rates for top five leading causes of death are generally comparable in the service area and the county.





Access and Barriers to Care

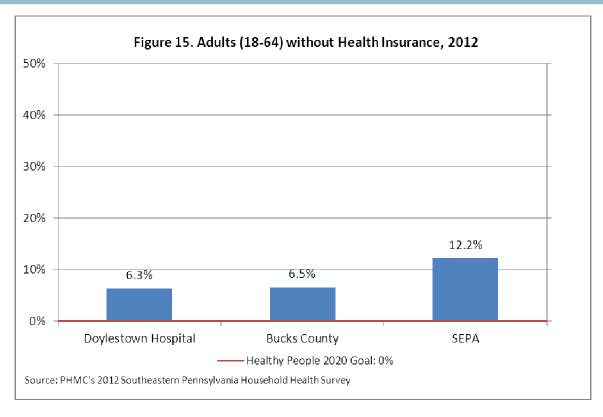
The Healthy People 2020 Goals for access to health care include:

- Increase the proportion of the population with health insurance to 100%;
- Reduce the proportion of individuals who are unable to obtain or delay in obtaining necessary
 medical care, dental care or prescription medicines to 9% overall (4.2% for medical care, 5% for
 dental care and 2.8% for prescription medications); and
- Increase the proportion of persons with a usual primary care provider to 83.9%.

Health Insurance Status

Having health insurance and a regular place to go when sick are important in ensuring continuity of care over time. The overwhelming majority of adults (93.7%) in the service area have health insurance coverage. However, a sizable percentage of adults do not have any private or public health insurance; 6.3% of adults aged 18-64 in the service area are uninsured, representing 13,500 uninsured adults (Figure 15). The percentage of uninsured adults in the service area has remained constant since 2010 and is comparable with that of adults aged 18-64 in Bucks (6.5%) County. The percentage of uninsured adults in the service area does not meet the Healthy People 2020 goal of 100% of adults with health coverage.





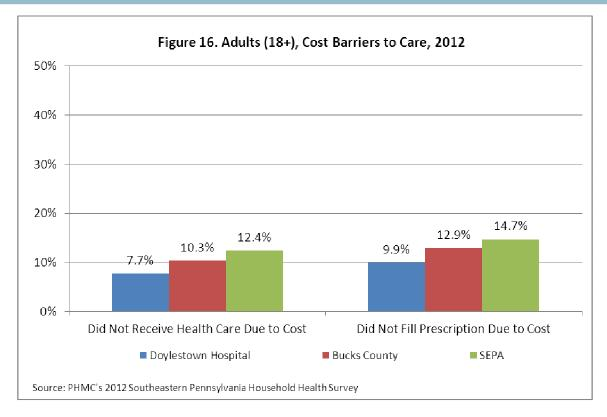
Prescription Drug Coverage

More than one in eight (13.2%) adults in the service area does not have prescription drug coverage. This percentage represents 36,500 adults without this coverage and is higher than the percentage without prescription coverage in 2010; in 2010, 9.3% of adults did not have prescription drug coverage. The percentage of adults without prescription drug coverage in the service area is comparable to the percentage without prescription coverage in Bucks County (13.1%), but lower than the percentage across SEPA (18.6%).

Economic Barriers

- With or without health insurance, 21,600 adults in the service area are unable to get needed care due to the cost of that care; 7.7% of adults reported that there was a time in the past year when they needed healthcare, but did not receive it due to the cost (Figure 16).
- About 28,100 adults in service area (9.9%) were prescribed a medication but did not fill the prescription due to cost in the past year.
- One in five (19.8%) adults in the service area in 2010 did not get dental care due to the cost of the visit. This percentage is slightly lower compared with Bucks County (22.3%) and SEPA (24.1%) as a whole.





Barriers to Access

During community meetings, community members discussed a lack of awareness of services, among both patients and providers, as a barrier to care. They stated that residents many not know what benefits they are entitled to receive and providers many not be aware of where to send patients for assistance. Members voiced a concern that people are not aware of resources that cut across county boundaries. All members stated that there is a need for health care "concierges" or "navigators" to assist residents with finding health care services and completing paperwork.

Community members stated that materials should be available at places people already visit including Minute clinics, grocery stores, shopping centers, schools and churches. Traditional outlets, such as newspapers, newsletters of local organizations, radio, and television were mentioned as appropriate methods. All community members agreed that for some populations social media and technology were appropriate dissemination methods.

Additionally, community members identified transportation as a barrier. The lack of public transportation and the cost of transportation were specific contributing factors mentioned.

Community members also mentioned how lack of insurance contributes to access problems. They described the lack of providers that accept Medicaid due to low Medicaid reimbursement rates. Community members added that the low reimbursement rates put a strain on existing resources and pose a significant barrier to preventative care.

Finally, access to specialty care was discussed during the community meetings. Community members stated there was a lack of specialty care, specifically, dermatologists, orthopedic surgeons, and dentists.

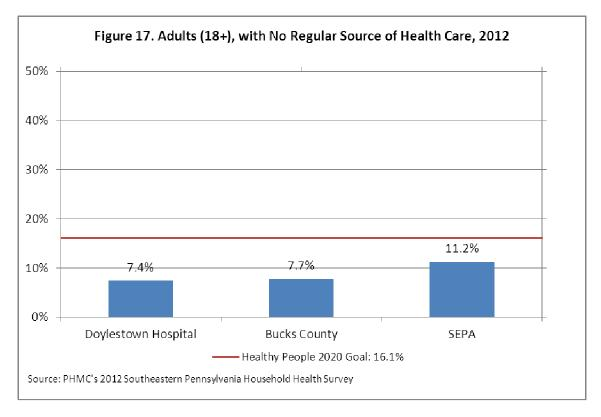


Additionally, community members discussed the need for greater access to women's health services, specifically obstetric and gynecological care.

Source of Care

Having a regular source of care is important since people who have a regular source of care are more likely to seek care when they are sick compared with those who do not.

- In the service area, 7.4% of adults do not have a regular source of care; this percentage represents approximately 20,900 adults (Figure 17).
- The percentage of adults in the service area with a regular source of care (92.6%) is higher than the Healthy People 2020 goal of 83.9%.
 - o Most children (98.3%) in the service area have a regular source of care. Only approximately 1,400 children in the service area do not have a regular source of care.



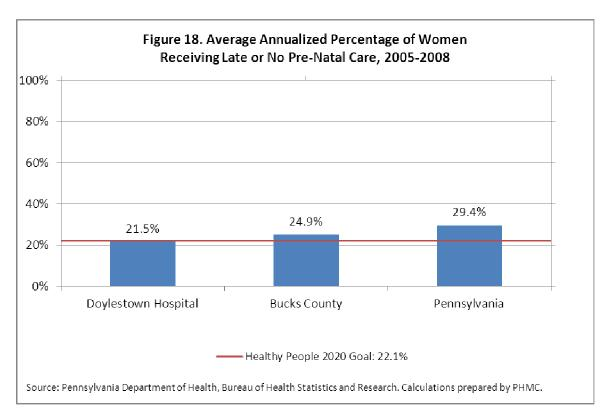
Pre-Natal Care

Receiving pre-natal care during the first trimester of pregnancy can help ensure that health concerns are identified and addressed in a timely manner.

• The overwhelming majority of women in Doylestown Hospital's service area (78.5%) is receiving early pre-natal care, which is slightly higher than the Bucks County average (75.1%) and the state average (70.6%), and has met the Healthy People 2020 target goal (77.9%).



- Yet, one in five women in the service area (21.5%) begin receiving pre-natal care during the second or third trimester of pregnancy or receive no pre-natal care at all, representing an average of more than 700 women annually in the service area (Figure 18).
- Almost one-half of women of another race in the service area (48.5%) receive late or no prenatal care compared with 18.3% of White women. However, the racial and ethnic percentages of women receiving late or no pre-natal care are generally comparable in the service area with women in the county and the state.



Utilization of Services

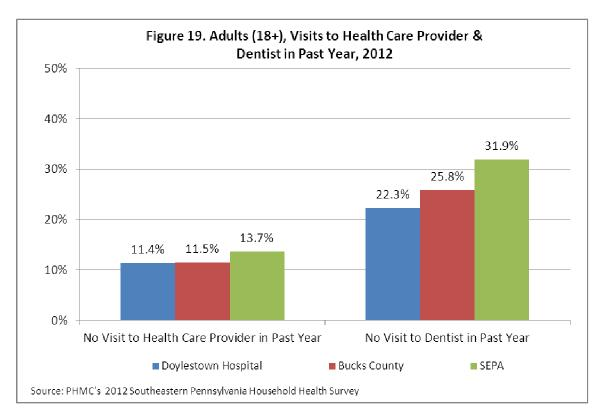
Regular health screenings can help identify health problems before they start. Early detection can improve chances for treatment, cure, and help individuals to live longer, healthier lives. In the service area, more than one in ten (11.4%) adults did not visit a health care provider in the past year; this percentage represents 31,900 adults.

Dental Visit

 More than one in five (22.3%) adults in the service area did not visit a dentist in the past year; this percentage represents 63,200 adults. This percentage has increased since 2010 (19.1%), but is lower than compared with adults in Bucks (25.8%) County and SEPA as a whole (31.9%).



- The percentage of adults (22.3%) who did not visit a dentist in 2012 in the service area is lower than for adults statewide (29.0%) (Figure 19).⁸
 - o 9.0% of children in the service area did not visit a dentist in the past year. This percentage is higher when compared with children living in Bucks County (3.9%) but is comparable for children in SEPA as a whole (9.3%).



Recommended Screenings

The following screenings have been recommended for preventative health for adults. As described below, many adults in the service area are not utilizing these services (Figure 20).

Blood Pressure

8.5% of adults in the service area did not have a blood pressure test in the past year; this percentage represents **24,100** adults. The percentage of adults who did not have a blood pressure test in the past year in the service area is comparable with that of adults in Bucks County (8.3%), and is lower compared with SEPA as a whole (10.4%).

Colonoscopy

Regular screenings beginning at age 50 are fundamental in preventing colorectal cancer.

⁸2011 Behavioral Risks of Pennsylvania Adults, PA Department of Health.



More than one in five (21.5%) adults 50 years of age and older in the service area did not have
a colonoscopy in the past ten years. Statewide, 65% of adults age 50 and over have had a
colon cancer screening in the past ten years.⁹ The percentage of adults in the service area who
did not have a colonoscopy in the past ten years is considerably higher in 2012 compared with
2010 (21.5% versus 15.8%, respectively).

Pap Smear Test

• One in four (39.4%) women in the service area did not receive a Pap Smear test in the past year. This percentage represents approximately 60,500 women. The percentage of women who have not received a Pap Smear test in the past year is slightly lower in the service area compared with women in Bucks County (42.2%) and SEPA as a whole (41.9%).

Mammogram

The American Cancer Society recommends annual mammograms beginning at age 40 for women in good health.

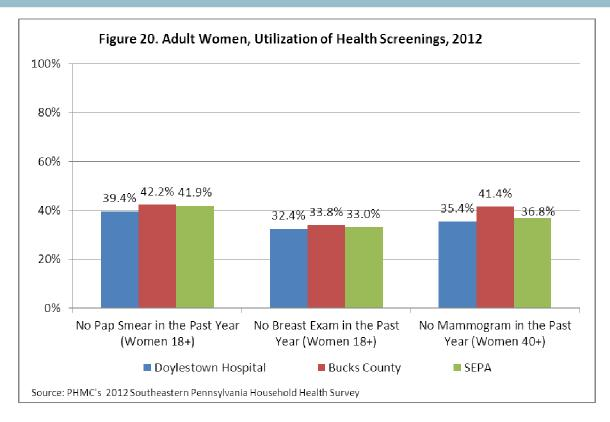
• Slightly more than one in three (35.4%) women age 40 or older in the service area is not receiving this screening annually. This is lower than the statewide percentage (42.0%)¹⁰ and for the region as a whole (36.8%).

PSA or Rectal Exams for Prostate Cancer

• Nearly one-half of men (49.1%) aged 45 years and over in the service area did not have a screening for prostate cancer in the past year. The percentage of men who have not have a prostate exam in the past year is higher in the service area compared with SEPA as a whole (45.4%), but is lower than the statewide average (53%).

⁹2010 Behavioral Risks of Pennsylvania Adults, PA Department of Health.

 $^{^{10}}$ 2011 Behavioral Risks of Pennsylvania Adults, PA Department of Health.



Health Behaviors

Nutrition

According to the USDA's MyPlate food guidelines, adults should eat 4-5 servings of fruits and vegetables daily. ¹¹

- In the service area, more than six in ten (68.5%) adults do not **reach this recommended goal.**Nationally, less than three-quarters of adults (74%) eat three or more servings of fruits and vegetables daily.¹²
- Fast foods are high in unhealthy calories, saturated fats, sugar, and salt. One in seven (13.7%) adults in the service area eats fast food two or more times a week.

During community meetings, community members stressed the lack of prevention and wellness services and the need for weight management, nutrition, and diabetes prevention services.

Exercise

The U.S. Department of Health and Human Services' 2008 Physical Activity Guidelines for Americans recommends that adults (ages 18-64) get 2.5 hours of moderate aerobic physical activity each week.¹³

¹¹The U.S. Department of Agriculture, (2011). Dietary Guidelines Consumer Brochure. Retrieved online on October 23, 2012 at http://www.choosemyplate.gov/food-groups/downloads/MyPlate/DG2010Brochure.pdf

¹²U.S. Centers for Disease Control and Prevention. State-Specific Trends in Fruit and Vegetable Consumption Among Adults, 2000-2009 (2011).

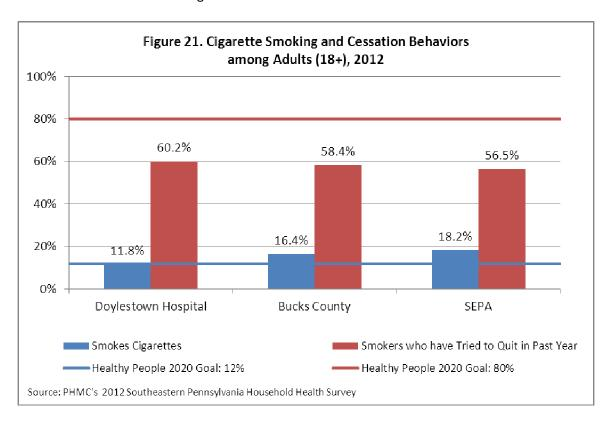
¹³U.S. Department of Health and Human Services. 2008 Physical Activity Guidelines for Americans, 2008.



• One in ten (9.7%) of adults in the service area do not participate in any exercise. More than one-half (56.6%) of adults exercise three or more days a week. The Healthy People 2020 goal is to reduce the percentage of adults who participate in no leisure time physical activity to 32.6%.

Tobacco Use

- One in ten (11.8%) adults in the service area currently smokes; this percentage is lower than the smoking rate statewide (22.4%) and for SEPA as a whole (18.2%) (Figure 21).
- The percentage of adults who smoke in the service area meets the Healthy People 2020 goal of 12%.¹⁴
- Six in ten (60.2%) adults who smoke in the service area tried to quit in the past year.
- The percentage of adults in the service area who smoke has decreased since 2010; in 2010 15.6% of adults smoked cigarettes.



Alcohol Consumption

According to the Centers for Disease Control and Prevention (CDC), binge drinking is a common pattern of excessive alcohol use in the U.S. and is defined as five or more drinks on one occasion.¹⁵

¹⁴2011 Behavioral Risks of Pennsylvania Adults, PA Department of Health.

¹⁵U.S. Centers for Disease Control and Prevention.Fact Sheets – Binge Drinking – Alcohol (2010).

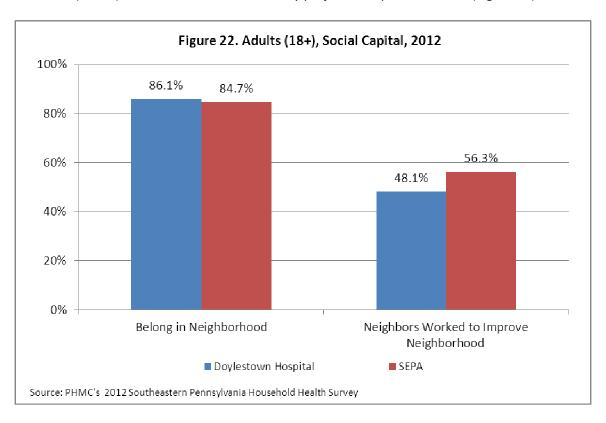


 More than one in four (26.6%) service area adults participated in binge drinking on one or more occasions in the past month. The binge drinking percentage is higher than the statewide percentage of 18.3%.¹⁶

Social Capital and Neighborhood

Neighborhood factors have important roles in the overall health and well-being of residents. Social capital is one measure used to understand an individual's neighborhood and role in that neighborhood.

The majority (92.6%) of adults in the service area feel like they belong in their neighborhood and more than one-half (58.3%) have worked on a community project to improve the area (Figure 22).



_

 $^{^{16}}$ 2011 Behavioral Risks of Pennsylvania Adults, PA Department of Health.



HEALTH NEEDS OF SPECIAL POPULATIONS

One of the goals of this needs assessment was to identify the health needs of special populations across the Doylestown Hospital service area. The following section focuses on the health status and access to care needs of special populations in the service area.

One of the goals of this needs assessment was to identify the health needs of special populations across service area. The following section focuses on the selected health status and access to care needs of special populations in the service area.

- Within the service area one-quarter (25.6%) of poor adults living below 150% of the federal poverty level are in fair or poor health compared with 9.8% of non-poor adults. Nearly three in ten (29%) Latino adults are in fair or poor health followed by 10.7% of White and 7.1% of Black adults.
- Poor adults (30.6%) in the service area are more likely to have high blood pressure compared with non-poor (25.3%) adults. In the service area, 27.8% of White adults have high blood pressure followed by 17.7% of Latino and 14.8% of Black adults.
- Poor adults are twice as likely to have been diagnosed with a mental health condition compared
 with the non-poor; more than one-quarter (27%) of poor adults have been diagnosed with a
 mental health condition compared with one in eight (12.3%) non-poor adults. Nearly onequarter (24.2%) of Latino adults in the service area have been diagnosed with a mental health
 condition; this percentage is higher than for White (13.9%) and Black (5.4%) adults.
- Poor adults (23.8%) are more likely to smoke cigarettes compared with non-poor adults (13%).
- About one in five (19.3%) of poor adults in the service area are uninsured compared with 5.3% of non-poor adults. Black adults (17.8%) are more likely to be uninsured than are Latino (16.9%) and White (4.6%) adults.

Special Populations with Access and Health Care Issues

During community meetings, community members reported immigrant populations as well as non-English speakers to have particular access issues. Community members noted that Latino residents have heightened access problems. These community members reported that a lack of translation services was a major factor in limited access to health care services. They stated that about 30% of the patients at the free health clinic were undocumented migrant workers. Community members stated that these workers thus face issues with language barriers.

Community members also mentioned the increasing Korean population in the area. They mentioned that this population experiences language and cultural barriers.



Finally, the community members cited residents who are uninsured or underinsured as having access problems. Community members specifically stated that the area has a large population of uninsured adults. It was noted that approximately 70% of the free health clinic's 800 patients are suffering uninsured or underinsured.



V. UNMET COMMUNITY HEALTH NEEDS

UNMET NEEDS AND IDENTIFICATION PROCESS

The unmet health care needs for this service area were identified and prioritized by comparing the health status, access to care, health behaviors, and utilization of services for residents of the service area to results for the county and state and the Healthy People 2020 goals for the nation. In addition, for Household Health Survey measures, tests of significance were conducted to identify and prioritize unmet needs. Lastly, input from the community meeting participants was also used to further identify and prioritize unmet needs, local problems with access to care, and populations with special health care needs.

Overall, the findings show that the majority of residents in the Doylestown Hospital service area are in excellent, very good, or good health (87.0%). The overwhelming majority of adults (93.7%) in the service area have health insurance coverage. However, there are several indicators that could be prioritized for improvement. These priority areas are:

Additional support for cancer & heart disease prevention programs, including smoking cessation & prevention, nutrition counseling, and physical activity programs are needed. In the service area, all cancers combined and heart disease are the leading causes of death.

- Lack of resource awareness suggests need for healthcare "concierges" or "navigators" to assist residents in finding services.
- Health prevention and educational materials should be made available in community locations (retail, schools, churches).
- Social media and technology solutions should be added to traditional outlets.

Access to specialty care and preventative care is difficult for patients with Medicaid

- Across the service area, 13,500 adults are uninsured and countless others are underinsured.
- Community meeting participants indicated that for those covered by Medicaid, treatment is difficult to locate in the area reducing access to specialty and preventative care.
- Dermatology, orthopedics and dentists are especially challenging for patients with Medicaid.

Transportation barriers (cost and lack of services) are a burden for low income residents, which is a small percentage of the primary service area.

Many of these priority unmet needs are already being addressed in the service area by the hospital, other health care providers, government, and local non-profits. In addition, many of these priority unmet needs are not within the hospital's mission. This list should be used to assist the hospital in addressing these priority unmet needs in their needs assessment implementation plan, and in developing an outcome measurement plan to document whether the programs that are implemented are having an impact on the service area population.



APPENDIX A: COMMUNITY MEETING ATTENDEES



DOYLESTOWN HOSPITAL COMMUNITY HEALTH NEEDS ASSESSMENT COMMUNITY MEETING

Doylestown Hospital 595 West State Street Doylestown, PA 18901

August 21, 2012

List of Participants (14)

Name	Title	Organizatio n	Telephone Number	E-mail Address	Area of Expertise
Ciel Krajewski	Director of Life Enrichmen	Pine Run Community	215-340-5168		Agency with special knowledge of the health needs of the community; Health care provider
Nilsa Perez	Admission Coordinator	Pine Run Community	215.340.5162	nperez@ pinerun .org	Agency with special knowledge of the health needs of the community; Health care provider
Michele Florkowski	Director of Financial Accounting	Doylestown Hospital	215-230-4221		Leaders of medically underserved low income and minority populations with chronic disease needs in the community served by the hospital facility; Health care provider
Ron Watson	Director of Communica tions	Doylestown Hospital	215-345-2867		Leaders of medically underserved low income and minority populations with chronic disease needs in the community served by the hospital facility; Health care provider
Michael Ratajczak	Executive Director	Ann Silverman Free Clinic	215.345.2947	freeclinic <u>@dh.org</u>	Leaders of medically underserved low income and minority populations with chronic disease needs in the community served by the hospital facility; Community health centers, including those focused on medically underserved, low income minorities with chronic diseases



Karen	Community	Doylestown	(215) 345-2665	kmccurdy@dh.org	Leaders of medically
McCurdy	Relations	Hospital	,		underserved low income
					and minority populations
					with chronic disease needs
					in the community served by
					the hospital facility; Health
					care provider
Linda	Executive	Bucks	215.997.856	lg@buckscountyfound	Non-profit organization
Goodwin	Director	County		ation.org	providing funding
		Foundation			
Richard	President	Doylestown			Leaders of medically
Reif	and CEO	Hospital			underserved low income
					and minority populations
					with chronic disease needs
					in the community served by
					the hospital facility; Health
Varan	Diverter	Davilantavin	(245) 245 2066	leaveiglan @ella ana	care provider
Karen Quinlan	Director Cancer	Doylestown Hospital	(215) 345-2866	kquinlan@dh.org	Leaders of medically underserved low income
Quilliali	Services	поѕрітаі			and minority populations
	Services				with chronic disease needs
					in the community served by
					the hospital facility; Health
					care provider
Sheri	Executive	Doylestown	215-345-2071	SPutnam@dh.org	Leaders of medically
Putnam	Director	Hospital			underserved low income
	Doylestown	'			and minority populations
	Hospital/BC				with chronic disease needs
	PHA				in the community served by
					the hospital facility; Health
					care provider
Scott Levy	Vice	Doylestown	(215) 345-2822		Leaders of medically
	President,	Hospital			underserved low income
	Chief				and minority populations
	Medical				with chronic disease needs
	Office				in the community served by
					the hospital facility; Health
<u> </u>				(1)	care provider
Sally	Executive	Bucks	215-710-2201	sfabian@bchip.org	Agencies with special
Fabian	Director	County			knowledge of the health
		Health			needs of the community;
		Improvemen			Non-profit collaborative
		t Partnership (BCHIP)			addressing gaps in health services and improving the
		(BCHIP)			health status of the
					community
		1			Community



Betsy Seeber	Chief Accounting Officer	Doylestown Hospital	(215) 345-2321		Leaders of medically underserved low income and minority populations with chronic disease needs in the community served by the hospital facility; Health care provider
Eleanor Wilson	coo	Doylestown Hospital	(215) 345-2214	ewilson@dh.org	Leaders of medically underserved low income and minority populations with chronic disease needs in the community served by the hospital facility; Health care provider



LANSDALE HOSPITAL COMMUNITY HEALTH NEEDS ASSESSMENT COMMUNITY MEETING

Lansdale Hospital 100 Medical Campus Drive, Lansdale, PA 19446 August 21, 2012

<u>Name</u>	Organization	<u>Title</u>	<u>Telephone</u>	E-mail Address	Area of
			<u>Number</u>		Expertise
Russell	North Penn	President	215-716-5400	rjohnson@npchf.org	Non-profit
Johnson	Community	and CEO			organization
	Health				focused on
	Foundation				health issues
Kathy	North Penn	Director,	215-855-7343	Kmccarter@npvna.org	Health care
McCarter	VNA	Community			provider;
		Health			Public health
					expert
Sally	North Penn	School	215-853-1335	kauffmans@npenn.org	Health care
Kauffman	High School	Nurse			provider;
					children
Nadja	MANNA on	Client	215-855-5454	nadja@mannaonmain.org	Community
Mummery	Main Street	Services			based
		Manager			organization
					focused on
					nutrition
Sherry	NAMI PA	President,	215-361-7784	Name-	Non-profit
Sikora		Board of		sherry@verizon.net	organization
		Directors			focused on
					mental
					health issues
Beverly	Montgomery	Dean of	215-641-6470	bwelhan@mc3.edu	Non-profit
Welhan	County	Health			organization;
	Community	Sciences			public health
	College				expert



APPENDIX B: CENSUS TABLES



Doylestown Hospital's Service Area

		Table 1. S	ocio-Dem	ographic In	dicators, U	J.S. Census			
		200	00	20:	10	20:	13	20:	18
Total	Population	334,	322	361,	820	366,	106	372,	405
		Freq.	%	Freq.	%	Freq.	%	Freq.	%
	0-17	87,412	(26.1)	84,941	(23.5)	83,110	(22.7)	79,783	(21.4)
Age	18-44	125,283	(37.5)	110,413	(30.5)	109,483	(29.9)	110,196	(29.6)
Age	45-64	80,636	(24.1)	111,648	(30.9)	114,337	(31.2)	114,169	(30.7)
	65+	40,991	(12.3)	54,818	(15.2)	59,176	(16.2)	68,257	(18.3)
Gender	Male	163,424	(48.9)	176,492	(48.8)	178,563	(48.8)	181,487	(48.7)
Gender	Female	170,898	(51.1)	185,328	(51.2)	187,543	(51.2)	190,918	(51.3)
	White	307,154	(91.9)	315,947	(87.3)	315,620	(86.2)	314,904	(84.6)
	Black	7,207	(2.2)	8,725	(2.4)	9,049	(2.5)	9,593	(2.6)
Race/Ethnicity*	Asian	10,809	(3.2)	20,094	(5.6)	22,343	(6.1)	25,734	(6.9)
	Other	3,261	(1.0)	5,219	(1.4)	5,734	(1.6)	6,487	(1.7)
	Latino	5,891	(1.8)	11,835	(3.3)	13,360	(3.6)	15,687	(4.2)
	English			306,487	(90.3)	307,300	(88.7)	312,094	(88.7)
Language	Spanish			6,197	(1.8)	8,252	(2.4)	8,344	(2.4)
Spoken at Home	Asian Language			8,643	(2.5)	11,721	(3.4)	11,923	(3.4)
	Other			17,995	(5.3)	19,177	(5.5)	19,444	(5.5)

*White, Black, Asian and Other races exclude Latinos. Source: Nielsen-Claritas Pop-Facts Database and 2010 U.S. Census.



		Table 2.	Latino Pop	ulation by	Specific Or	igin, U.S. C	ensus			
		2000		20	10	20	13	2018		
Tota	l Population	334,	322	361,	,820	366	,106	372	,405	
		Freq.	%	Freq.	%	Freq.	%	Freq.	%	
	Cuban	371	(0.1)	592	(0.2)	777	(0.2)	930	(0.2)	
Specific	Mexican	1,334	(0.4)	2,879	(0.8)	2,962	(0.8)	3,401	(0.9)	
Origin	Puerto Rican	2,292	(0.7)	3,202	(0.9)	4,584	(1.3)	5,487	(1.5)	
Other 1,894 (0.6) 3,424 (0.9) 5,037 (1.4) 5,869 (1.6)										
Source: Nielse	n-Claritas Pop-Fact	ts Database and	d 2010 U.S. Cen	isus.						

		Table 3	Population	n by Detaile	d Asian Ori	gin, U.S. Ce	nsus		
		20	00	20	10	20	13	2018	
Tota	l Population	334,	,322	361	,820	366,106		372,405	
		Freq.	%	Freq.	%	Freq.	%	Freq.	%
	Indian	3,241	(1.0)	5,058	(1.4)	6,977	(1.9)	7,953	(2.1)
	Cambodian	171	(0.1)	247	(0.1)	348	(0.1)	406	(0.1)
	Chinese	2,015	(0.6)	3,323	(0.9)	3,393	(0.9)	3,987	(1.1)
	Filipino	732	(0.2)	1,136	(0.3)	1,331	(0.4)	1,517	(0.4)
	Hmong	ND		N	D	N	D	ND	
Asian Origin	Japanese	214	(0.1)	325	(0.1)	188	(0.1)	213	(0.1)
	Korean	2,835	(0.8)	4,358	(1.2)	6,144	(1.7)	7,151	(1.9)
	Laotian	64	(0.0)	90	(0.0)	55	(0.0)	65	(0.0)
	Thai	51	(0.0)	81	(0.0)	253	(0.1)	289	(0.1)
	Vietnamese	893	(0.3)	1,342	(0.4)	1,530	(0.4)	1,767	(0.5)
	Other	629	(0.2)	981	(0.3)	2,217	(0.6)	2,498	(0.7)
	-Claritas Pop-Facts ayed. Percentage				ne count is less	s than 10.			



	Ta	able 4. Soc	io-Econor	mic Indicato	ors, U.S. C	Census			
		20	00	20:	10	20	13	20	18
	Total Population	334,322		361,	820	366,	.106	372,	405
		Freq.	%	Freq.	%	Freq.	%	Freq.	%
	Less than HS	20,420	(9.0)	15,145	(6.2)	13,562	(5.3)	13,832	(5.3)
Education	118,001	(52.2)	124,308	(50.7)	127,945	(50.5)	131,010	(50.5)	
	College or more	87,814	(38.8)	105,587	(43.1)	112,027	(44.2)	114,419	(44.1)
Employment	Employed	173,621	(97.0)	192,204	(96.5)	190,247	(92.8)	196,334	(92.8)
Employment	Unemployed	5,390	(3.0)	6,933	(3.5)	14,840	(7.2)	15,340	(7.2)
Poverty	Families living in poverty w/o children	677	(1.5)	2,480	(2.5)	2,920	(3.0)	2,973	(3.0)
Status	Families living in poverty with children	1,382	(3.0)	1,687	(3.6)	2,137	(4.7)	2,180	(4.7)
Housing	Renter-occupied	26,029	(21.1)	29,781	(21.7)	30,277	(21.8)	30,997	(21.9)
Unit Type	Owner-occupied	97,257	(78.9)	107,368	(78.3)	108,622	(78.2)	110,493	(78.1)
Median Ho	ousehold Income	199	84,9	966	84,4	402	91,093		
Source: Nielsen-Clar	ritas Pop-Facts Database and 2	010 U.S. Censu	IS.						



Doylestown Hospital Secondary Service Area

		Table 5. S	ocio-Demo	ographic In	dicators, U	.S. Census			
		20	00	20	10	20	13	20	18
Total	Population	97,3	396	106,	515	107,	944	110,	.091
		Freq.	%	Freq.	%	Freq.	%	Freq.	%
	0-17	24,541	(25.2)	25,722	(24.1)	24,870	(23.0)	23,199	(21.1)
Age	18-44	34,960	(35.9)	30,304	(28.5)	30,133	(27.9)	30,753	(27.9)
Age	45-64	24,995	(25.7)	34,269	(32.2)	35,280	(32.7)	35,584	(32.3)
	65+	12,900	(13.2)	16,220	(15.2)	17,661	(16.4)	20,555	(18.7)
Gender	Male	47,833	(49.1)	52,422	(49.2)	53,106	(49.2)	54,066	(49.1)
Gender	Female	49,563	(50.9)	54,093	(50.8)	54,838	(50.8)	56,025	(50.9)
	White	92,791	(95.3)	98,041	(92.0)	98,451	(91.2)	99,075	(90.0)
	Black	1,219	(1.3)	1,322	(1.2)	1,363	(1.3)	1,427	(1.3)
Race/Ethnicity*	Asian	1,117	(1.1)	2,766	(2.6)	3,185	(3.0)	3,839	(3.5)
	Other	842	(0.9)	1,330	(1.2)	1,473	(1.4)	1,676	(1.5)
	Latino	1,427	(1.5)	3,056	(2.9)	3,472	(3.2)	4,074	(3.7)
	English			94,016	(93.1)	94,499	(92.0)	96,150	(91.9)
Language	Spanish			1,625	(1.6)	2,145	(2.1)	2,188	(2.1)
Spoken at Home	Asian Language			1,037	(1.0)	2,108	(2.1)	2,156	(2.1)
	Other			4,258	(4.2)	3,994	(3.9)	4,083	(3.9)

Source: Nielsen-Claritas Pop-Facts Database and 2010 U.S. Census.



	Tí	able 6. Soc	io-Econor	mic Indicato	ors, U.S. (Census			
		200	00	201	10	20	13	20:	18
	Total Population	97,396		106,	515	107,	,944	110,	,091
		Freq.	%	Freq.	%	Freq.	%	Freq.	%
	Less than HS	5,346	(7.9)	4,022	(5.5)	3,253	(4.4)	3,359	(4.4)
Education HS graduate		32,240	(47.9)	34,348	(46.7)	34,845	(47.0)	35,839	(47.1)
	College or more	29,662	(44.1)	35,166	(47.8)	35,996	(48.6)	36,813	(48.4)
lovmont	Employed	49,636	(96.6)	55,840	(95.7)	54,493	(92.7)	56,907	(92.7)
Employment	Unemployed	1,766	(3.4)	2,533	(4.3)	4,298	(7.3)	4,484	(7.3)
Poverty	Families living in poverty w/o children	181	(1.4)	506	(1.7)	773	(2.7)	801	(2.7)
Status	Families living in poverty with children	353	(2.7)	340	(2.6)	594	(4.5)	621	(4.6)
Housing	Renter-occupied	6,617	(18.4)	7,250	(18.2)	7,348	(18.2)	7,487	(18.3)
Unit Type	Owner-occupied	29,426	(81.6)	32,553	(81.8)	32,936	(81.8)	33,520	(81.7)
Median H	ousehold Income	71,6	575	90,8	393	92,7	780	100,	,915
Source: Nielsen-Cla	ritas Pop-Facts Database and 20	010 U.S. Censu	JS.			"		•	



		Table 7	Population	n by Detaile	d Asian Ori	gin, U.S. Ce	nsus		
		20	00	20	10	20	13	2018	
Tota	l Population	97,396		106	,515	107	,944	110,091	
		Freq.	%	Freq.	%	Freq.	%	Freq.	%
	Indian	244	(0.3)	431	(0.4)	1,070	(1.0)	1,325	(1.2)
	Cambodian	N	D	10	(0.0)	46	(0.0)	49	(0.0)
	Chinese	312	(0.3)	609	(0.6)	631	(0.6)	764	(0.7)
	Filipino	78	(0.1)	140	(0.1)	290	(0.3)	341	(0.3)
	Hmong	ND		N	D	N	D	N	D
Asian Origin	Japanese	50	(0.1)	76	(0.1)	54	(0.1)	61	(0.1)
	Korean	194	(0.2)	351	(0.3)	591	(0.5)	711	(0.6)
	Laotian	N	D	N	D	11	(0.0)	11	(0.0)
	Thai	19	(0.0)	32	(0.0)	14	(0.0)	20	(0.0)
	Vietnamese	151	(0.2)	242	(0.2)	318	(0.3)	384	(0.3)
	Other	66	(0.1)	125	(0.1)	175	(0.2)	194	(0.2)

Source: Nielsen-Claritas Pop-Facts Database and 2010 U.S. Census.

ND=Not Displayed. Percentages are not calculated and displayed when the count is less than 10.



		Table 8. H	lispanic Po	pulation by	Specific O	rigin, U.S. (Census				
		20	00	20	10	20	13	2018			
Tota	l Population	97,396		106	,515	107,	944	110,091			
		Freq.	%	Freq.	%	Freq.	%	Freq.	%		
	Cuban	130	(0.1)	230	(0.2)	379	(0.4)	442	(0.4)		
Specific	Mexican	402	(0.4)	862	(0.8)	814	(0.8)	952	(0.9)		
Origin	Puerto Rican	397	(0.4)	551	(0.5)	1,174	(1.1)	1,390	(1.3)		
	Other 498 (0.5) 966 (0.9) 1,105 (1.0) 1,290 (1.2)										
Source: Nielse	en-Claritas Pop-Fact	ts Database and	d 2010 U.S. Cen	isus.	•	_	_	_	·		



Bucks County

	Table 9. Socio-Demographic Indicators, U.S. Census											
		2000		201	2010		3	201	8			
Total	Total Population		597,635		625,249		628,487		633,488			
		Freq.	%	Freq.	%	Freq.	%	Freq.	%			
	0-17	153,486	(25.7)	143,514	(23.0)	139,737	(22.2)	133,937	(21.1)			
Age	18-44	224,997	(37.6)	197,589	(31.6)	194,860	(31.0)	194,226	(30.7)			
Age	45-64	145,058	(24.3)	192,927	(30.9)	195,228	(31.1)	191,153	(30.2)			
	65+	74,094	(12.4)	91,219	(14.6)	98,662	(15.7)	114,172	(18.0)			
Gender	Male	293,182	(49.1)	306,663	(49.0)	308,124	(49.0)	310,286	(49.0)			
Gender	Female	304,453	(50.9)	318,586	(51.0)	320,363	(51.0)	323,202	(51.0)			
	White	544,733	(91.1)	543,207	(86.9)	539,721	(85.9)	535,052	(84.5)			
	Black	18,970	(3.2)	21,454	(3.4)	21,850	(3.5)	22,357	(3.5)			
Race/Ethnicity*	Asian	13,545	(2.3)	23,893	(3.8)	26,281	(4.2)	29,705	(4.7)			
	Other	6,382	(1.1)	9,913	(1.6)	10,779	(1.7)	12,071	(1.9)			
	Latino	14,005	(2.3)	26,782	(4.3)	29,856	(4.8)	34,303	(5.4)			
	English			530,526	(90.0)	530,902	(89.4)	534,539	(89.4)			
Language	Spanish			14,176	(2.4)	16,624	(2.8)	16,635	(2.8)			
Spoken at Home	Asian Language			10,688	(1.8)	11,578	(1.9)	11,601	(1.9)			
	Other	<u></u>		33,944	(5.8)	34,809	(5.9)	34,925	(5.8)			
*White, Black, Asian and	d Other races exc											

Source: Nielsen-Claritas Pop-Facts Database and 2010 U.S. Census.



	Table 10. Latino Population by Specific Origin, U.S. Census											
		2000		20	10	20	2013		18			
Tota	l Population	597,635		625,	625,249		628,487		,488			
		Freq.	%	Freq.	%	Freq.	%	Freq.	%			
	Cuban	650	(0.1)	1,096	(0.2)	1,086	(0.2)	1,233	(0.2)			
Specific	Mexican	3,046	(0.5)	6,142	(1.0)	7,527	(1.2)	8,603	(1.4)			
Origin	\$											
	Other 4,005 (0.7) 7,371 (1.2) 10,429 (1.7) 11,947 (1.9)											
Source: Nielse	n-Claritas Pop-Fact	ts Database and	l 2010 U.S. Cen	isus.								

	Table 11. Population by Detailed Asian Origin, U.S. Census										
		2000		20	10	20	13	2018			
Tota	l Population	597	,635	625	,249	628,487		633,488			
		Freq.	%	Freq.	%	Freq.	%	Freq.	%		
	Indian	5,916	(1.0)	9,569	(1.5)	11,193	(1.8)	12,612	(2.0)		
	Cambodian	123	(0.0)	195	(0.0)	383	(0.1)	431	(0.1)		
	Chinese	2,237	(0.4)	3,767	(0.6)	4,602	(0.7)	5,206	(0.8)		
	Filipino	1,264	(0.2)	2,016	(0.3)	2,119	(0.3)	2,405	(0.4)		
	Hmong	N	D	N	D	N	D	N	D		
Asian Origin	Japanese	314	(0.1)	494	(0.1)	325	(0.1)	366	(0.1)		
J	Korean	2,099	(0.4)	3,383	(0.5)	3,483	(0.6)	3,937	(0.6)		
	Laotian	22	(0.0)	39	(0.0)	183	(0.0)	207	(0.0)		
	Thai	77	(0.0)	120	(0.0)	270	(0.0)	302	(0.0)		
	Vietnamese	764	(0.1)	1,190	(0.2)	1,886	(0.3)	2,147	(0.3)		
	Other	807	(0.1)	1,334	(0.2)	1,965	(0.3)	2,239	(0.4)		

Source: Nielsen-Claritas Pop-Facts Database and 2010 U.S. Census.

ND=Not Displayed. Percentages are not calculated and displayed when the count is less than 10.



	Та	ble 12. Soc	cio-Econo	mic Indicat	ors, U.S.	Census			
		200	00	20:	10	20	2013		18
	Total Population	597,	635	625,249		628,487		633,488	
		Freq.	%	Freq.	%	Freq.	%	Freq.	%
	Less than HS	45,929	(11.4)	36,062	(8.4)	29,714	(6.8)	30,086	(6.8)
Education	HS graduate	231,058	(57.4)	247,040	(57.3)	254,329	(58.3)	258,558	(58.4)
	College or more	125,588	(31.2)	148,126	(34.3)	152,293	(34.9)	154,404	(34.9)
Employment	Employed	308,281	(96.5)	330,161	(95.6)	325,028	(91.9)	331,367	(91.9)
Employment	Unemployed	11,128	(3.5)	15,162	(4.4)	28,668	(8.1)	29,246	(8.1)
Poverty	Families living in poverty w/o children	1,646	(2.1)	5,527	(3.2)	6,228	(3.7)	6,350	(3.7)
Status	Families living in poverty with children	3,430	(4.2)	3,808	(4.8)	4,525	(6.0)	4,621	(6.1)
Housing	Housing Renter-occupied		(22.6)	53,836	(22.9)	54,412	(23.0)	55,184	(23.0)
Unit Type	Unit Type Owner-occupied		(77.4)	181,013	(77.1)	182,566	(77.0)	184,607	(77.0)
Median Ho	Median Household Income 60,414 74,850 73,244 77,675								675
Source: Nielsen-Clar	itas Pop-Facts Database and 2	010 U.S. Censu	S.					U	



Pennsylvania

		Table 13. S	ocio-Der	nographic Inc	licators,	U.S. Census			
		2000		2010	2010			2018	
Total Population		12,281,026		12,702,379		12,785,546		12,910,005	
		Freq.	%	Freq.	%	Freq.	%	Freq.	%
	0-17	2,922,256	(23.8)	2,792,155	(22.0)	2,760,909	(21.6)	2,735,591	(21.2)
Age	18-44	4,602,793	(37.5)	4,388,169	(34.5)	4,360,018	(34.1)	4,329,955	(33.5)
Age	45-64	2,836,833	(23.1)	3,562,748	(28.0)	3,572,415	(27.9)	3,485,718	(27.0)
	65+	1,919,144	(15.6)	1,959,307	(15.4)	2,092,204	(16.4)	2,358,741	(18.3)
Gender	Male	5,929,727	(48.3)	6,190,363	(48.7)	6,233,014	(48.8)	6,296,695	(48.8)
Gender	Female	6,351,299	(51.7)	6,512,016	(51.3)	6,552,532	(51.2)	6,613,310	(51.2)
	White	10,484,203	(84.4)	10,094,652	(79.5)	10,010,316	(78.3)	9,886,505	(76.6)
	Black	1,224,612	(9.9)	1,327,091	(10.4)	1,363,150	(10.7)	1,416,944	(11.0)
Race/Ethnicity*	Asian	219,813	(1.8)	346,288	(2.7)	377,857	(3.0)	423,710	(3.3)
	Other	93,350	(0.8)	214,688	(1.7)	233,021	(1.8)	260,790	(2.0)
	Latino	394,095	(3.2)	719,660	(5.7)	801,202	(6.3)	922,056	(7.1)
	English			10,772,932	(89.9)	10,833,087	(89.9)	10,922,744	(89.9)
Language Spoken at	Spanish			515,279	(4.3)	508,744	(4.2)	512,994	(4.2)
Spoken at Home	Asian Language			203,715	(1.7)	205,074	(1.7)	206,626	(1.7)
	Other			491,312	(4.1)	498,532	(4.1)	502,797	(4.1)

*White, Black, Asian and Other races exclude Latinos.

Source: Nielsen-Claritas Pop-Facts Database and 2010 U.S. Census.



	Table 14. Latino Population by Specific Origin, U.S. Census											
		2000		20	2010		13	2018				
Tota	l Population	12,28	1,026	12,70	12,702,379		12,785,546		0,005			
		Freq.	%	Freq.	%	Freq.	%	Freq.	%			
	Cuban	10,349	(0.1)	18,289	(0.1)	21,079	(0.2)	24,204	(0.2)			
Specific	Mexican	55,196	(0.5)	126,192	(1.0)	139,869	(1.1)	161,250	(1.3)			
Origin	Puerto Rican	228,579	(1.9)	378,312	(3.0)	425,291	(3.3)	489,598	(3.8)			
	Other 99,971 (0.8) 199,318 (1.6) 214,963 (1.7) 247,004 (1.9)											
Source: Nielse	en-Claritas Pop-Fact	ts Database and	l 2010 U.S. Cer	isus.	-	•	·	•				

		Table 15	. Populatio	n by Detaile	ed Asian Or	igin, U.S. Ce	ensus		
		20	00	20	10	20	13	20	18
Tota	l Population	12,28	1,026	12,70	12,702,379		12,785,546		0,005
		Freq.	%	Freq.	%	Freq.	%	Freq.	%
	Indian	57,232	(0.5)	102,096	(0.8)	113,804	(0.9)	127,642	(1.0)
	Cambodian	8,533	(0.1)	16,708	(0.1)	16,033	(0.1)	17,929	(0.1)
	Chinese	48,715	(0.4)	80,119	(0.6)	87,096	(0.7)	97,775	(0.8)
	Filipino	756	(0.0)	18,554	(0.2)	22,544	(0.2)	25,283	(0.2)
	Hmong	6,979	(0.1)	2,853	(0.0)	167	(0.0)	186	(0.0)
Asian Origin	Japanese	31,611	(0.3)	5,708	(0.0)	6,508	(0.1)	7,298	(0.1)
J	Korean	2,215	(0.0)	39,755	(0.3)	42,507	(0.3)	47,755	(0.4)
	Laotian	14,508	(0.1)	2,854	(0.0)	3,079	(0.0)	3,446	(0.0)
	Thai	1,675	(0.0)	2,755	(0.0)	2,817	(0.0)	3,133	(0.0)
	Vietnamese	30,022	(0.2)	45,358	(0.4)	47,332	(0.4)	53,081	(0.4)
	Other	17,579	(0.1)	10,014	(0.1)	39,080	(0.3)	43,753	(0.3)
Source: Nielsen	-Claritas Pop-Facts	Database and 20	010 U.S. Census	i.					



	1	able 16. Soc	Table 16. Socio-Economic Indicators, U.S. Census										
		2000)	2010	0	2013	3	2018	8				
	Total Population	12,281,	026	12,702,	12,702,379		12,785,546		,005				
			%	Freq.	%	Freq.	%	Freq.	%				
	Less than HS	1,494,731	(18.1)	1,003,960	(11.6)	1,032,950	(11.8)	1,052,892	(11.8)				
Education	HS graduate	4,922,960	(59.6)	5,314,065	(61.4)	5,353,792	(61.3)	5,457,313	(61.3)				
	College or more	1,846,734	(22.3)	2,336,804	(27.0)	2,347,391	(26.9)	2,392,861	(26.9)				
Employment	Employed	5,653,298	(94.4)	5,842,995	(90.4)	5,964,251	(91.1)	6,042,982	(91.1)				
Employment	Unemployed	338,413	(5.6)	620,495	(9.6)	581,125	(8.9)	588,741	(8.9)				
Poverty	Families living in poverty w/o children	62,290	(3.8)	297,387	(9.3)	298,155	(9.1)	301,570	(9.1)				
Status	Families living in poverty with children	191,818	(12.3)	211,119	(15.9)	228,177	(15.3)	230,672	(15.3)				
Housing	Housing Renter-occupied		(28.7)	1,527,182	(30.4)	1,543,211	(30.5)	1,566,008	(30.6)				
Unit Type	Unit Type Owner-occupied			3,491,722	(69.6)	3,517,143	(69.5)	3,555,242	(69.4)				
Median Ho	Median Household Income 41,440 49,288 51,142 53,619												
Source: Nielsen-Cla	ritas Pop-Facts Database and 2	010 U.S. Census.											



APPENDIX C: VITAL STATISTICS TABLES



Table 1: Average Annualized Birth Rates for Women 15-44 Years by Race and Ethnicity, 2005-2008										
	Primary Service Area	Secondary Service Area	Bucks County	Pennsylvania						
	Rate	Rate	Rate	Rate						
	(Number)	(Number)	(Number)	(Number)						
Total	52.9 (3,545)	46.5 (818)	51.9 (6,284)	58.7 (144,233)						
White	49.2 (2,978)	44.6 (749)	48.0 (5,233)	52.6 (105,608)						
Black	58.6 (102)	ND	60.7 (290)	74.6 (21,237)						
Asian	84.8	90.1	81.2	78.8						
	(285)	(32)	(351)	(5,298)						
Other	106.4	82.7	111.3	92.6						
	(141)	(21)	(321)	(8,810)						
Latina	111.6	89.1	110.9	110.0						
	(188)	(31)	(410)	(13,040)						
Non-Latina	51.1	45.6	49.3	55.4						
	(3,341)	(785)	(5,792)	(129,559)						

The birth rate is calculated per 1,000 women 15-44 years of age.

White, Black, Asian and Other races includes Latinas.

ND=Not Displayed. Rates are not calculated and displayed when the count is less than 10.

Source: Pennsylvania Department of Health, Bureau of Health Statistics and Research. Calculations prepared by PHMC.



Table 2: Average Annualized Birth Rates for Adolescent Women 10-17 Years										
by Race and Ethnicity, 2005-2008										
	Primary	Secondary	Bucks	Pennsylvania						
	Service Area Service Area		County	PelliiSylvailia						
	Rate	Rate	Rate	Rate						
	(Number)	(Number)	(Number)	(Number)						
Total	1.3	ND	1.9	6.9						
Total	(25)	ND	(66)	(4,427)						
White	1.0	ND	1.4	3.7						
•••	(18)		(45)	(1,900)						
Black	ND	ND	7.4	19.8						
Black	ND	ND	(11)	(1,653)						
Asian	ND	ND	ND	3.0						
7.51011	ND	ND	ND	(42)						
Other	ND	ND	ND	19.0						
Other	ND	ND	ND	(604)						
Latina	ND	ND	10.2	25.5						
Latilla	NU	ND	(11)	(935)						
Non-Latina	1.1	ND	1.6	5.6						
NOII-Latilla	(21)	IND	(53)	(3,400)						

The birth rate is calculated per 1,000 women 10-17 years of age.

White, Black, Asian and Other races include Latinas.

ND=Not Displayed. Rates are not calculated and displayed when the count is less than 10. Source: Pennsylvania Department of Health, Bureau of Health Statistics and Research. Calculations prepared by PHMC.



Table 3: Average Annualized Percentage of Infants Born at
Low Birth Weight by Race and Ethnicity, 2005-2008

Primary	Secondary	Bucks	Pennsylvania
Service Area	Service Area	County	
Percent	Percent	Percent	Percent
(Number)	(Number)	(Number)	(Number)
7.1 (255)	6.2	6.6	8.3
	(51)	(419)	(12,022)
6.7	6.0	6.3	7.1 (7,552)
(201)	(46)	(332)	
10.9	ND	9.5	13.6
(11)		(28)	(2,918)
9.0 (26)	ND	8.2 (29)	8.0 (424)
8.0 (11)	ND	7.1 (23)	9.0 (795)
7.4 (14)	ND	6.7 (28)	8.7 (1,142)
7.1	6.3	6.6	8.2
(238)	(50)	(383)	(10,648)
	Percent (Number) 7.1 (255) 6.7 (201) 10.9 (11) 9.0 (26) 8.0 (11) 7.4 (14) 7.1	Service Area Service Area Percent (Number) Percent (Number) 7.1 6.2 (255) (51) 6.7 6.0 (201) (46) 10.9 ND (11) ND 8.0 ND (11) ND 7.4 ND (14) 7.1 6.3 6.3	Service Area Service Area County Percent (Number) Percent (Number) Percent (Number) 7.1 6.2 6.6 (255) (51) (419) 6.7 6.0 6.3 (201) (46) (332) 10.9 ND 9.5 (11) (28) 9.0 ND 8.2 (26) (29) 8.0 ND 7.1 (11) (23) 7.4 ND 6.7 (14) (28) 7.1 6.3 6.6

Low birth weight is defined as an infant weighing less than 2500 grams (5.5 lbs.) at birth. White, Black, Asian and Other races include Latino/as.

ND=Not Displayed. Percentages are not calculated and displayed when the count is less than 10. Source: Pennsylvania Department of Health, Bureau of Health Statistics and Research. Calculations prepared by PHMC.



Table 4: Average Annualized Infant Mortality Rate by Race and Ethnicity, 2005-2008									
	Primary Service Area	Secondary Service Area	Bucks County	Pennsylvania					
	Rate (Number)	Rate (Number)	Rate (Number)	Rate (Number)					
Total	3.9 (14)	ND	4.4 (28)	7.5 (1,090)					
White	3.7 (11)	ND	4.1 (22)	6.4 (681)					
Black	ND	ND	ND	16.2 (348)					
Asian	ND	ND	ND	4.3 (23)					
Other	ND	ND	ND	ND					
Latino/a	ND	ND	ND	7.0 (92)					
Non-Latino/a	3.9 (13)	ND	4.6 (27)	7.6 (985)					

Infant mortality is defined as the death of an infant within the first year of birth and is calculated per 1,000 live infant births. White, Black, Asian and Other races include Latino/as.

ND=Not Displayed. Rates are not calculated and displayed when the count is less than 10.

Source: Pennsylvania Department of Health, Bureau of Health Statistics and Research. Calculations prepared by PHMC.



Table 5: Average Annualized Mortality Rates, 2005-2008								
	Primary Service Area	Secondary Service Area	Bucks County	Pennsylvania				
	Rate	Rate	Rate	Rate				
	(Number)	(Number)	(Number)	(Number)				
All Causes	722.4	595.8	728.3	785.2				
7 III Gadaea	(2,768)	(730)	(4,974)	(124,136)				
All Cancer	171.9	152.6	172.6	184.7				
7 III Cance.	(661)	(185)	(1,200)	(28,616)				
Female Breast Cancer	24.4	21.1	24.1	23.9				
Terriale brease carrier	(54)	(15)	(94)	(2,082)				
Lung Cancer	45.0	41.7	47.5	50.9				
Lung Cancer	(173)	(50)	(330)	(7,852)				
Colorectal Cancer	15.4	12.9	15.6	17.8				
Colorectal Caricei	(59)	(15)	(108)	(2,802)				
Prostate Cancer	10.6	9.4	8.5	8.9				
Prostate Caricer	(41)	(12)	(59)	(1,448)				
Heart Disease	163.7	131.9	168.2	203.2				
Heart Disease	(633)	(167)	(1,150)	(33,297)				
Stroke	49.5	44.8	44.6	42.5				
	(191)	(57)	(304)	(7,017)				
/	ND	ND	NID	2.7				
HIV/AIDS	ND	ND	ND	(344)				
	1	+	1.8	6.1				
Homicide	ND	ND	(11)	(721)				
•	9.6	10.5	11.1	10.9				
Suicide	(35)	(11)	(73)	(1,404)				
	8.5	•••••••••••••••••••••••••••••••	8.5	11.2				
Motor Vehicle Crashes	(30)	ND	(54)	(1,434)				
			1.8	3.8				
Accidental Drug/Alcohol Poisoning	ND	ND	(12)	(463)				

Mortality rates are calculated per 100,000 population.

ND=Not Displayed. Rates are not calculated and displayed when the count is less than 10.

Source: Pennsylvania Department of Health, Bureau of Health Statistics and Research. Calculations prepared by PHMC.



Table 6: Currently Living with HIV, including AIDS by Gender and , 2008							
	Bucks County F						
Total number currently living with HIV, including AIDS	582	30,479					
Currently living with HIV, including AIDS (rate per 100,000)*	93.6	244.9					
Gender (percentage)							
Male	82% (475)	N/A					
Female	18% (107)	N/A					
(percentage)							
White	7 3% (427)	N/A					
Black	19% (110)	N/A					
Latino	7% (39)	N/A					
Asian	ND	N/A					
Other	ND	N/A					

ND=Not Displayed. Percentages are not calculated and displayed when the count is less than 10. N/A=Data are not available.

*Rates calculated by PHMC using HIV prevalence estimates provided by the Pennsylvania Department of Health divided by population estimates from the 2008 American Community Survey.

Source: Pennsylvania Department of Health, HIV/AIDS Investigations-Bureau of Epidemiology and American Community Survey.



Table 7: Communicable Disease Rates, 2010							
	Bucks County	Pennsylvania					
	Rate (Number)	Rate (Number)					
Hepatitis B, Chronic	12.8 (80)	11.6 (1,470)					
Tuberculosis	1.9 (12)	1.9 (238)					
Lyme Disease	69.9 (437)	30.0 (3,805)					
Pertussis*	6.6 (123)	4.0 (1,496)					
Varicella*	20.7 (387)	23.1 (8,671)					
Chlamydia	149.7 (936)	374.1 (47,518)					
Gonorrhea	21.4 (134)	101.4 (12,883)					
Syphilis, Primary & Secondary	ND	2.9 (369)					

ND=Not Displayed. Rates are not calculated and displayed when the count is less than 10. Communicable disease rates are calculated per 100,000 population.

Source: Pennsylvania Department of Health, Bureau of Health Statistics and Research, EpiQMS.

^{*} Indicates information is from 2007-2009.



_	Table 8: Average Annualized Percentage of Women Receiving Late or No Pre-Natal Care by Race and Ethnicity, 2005-2008									
	Primary Service Area	·		Pennsylvania						
	Percent (Number)	Percent (Number)	Percent (Number)	Percent (Number)						
Total	21.5 (702)	17.8 (141)	24.9 (1,288)	29.4 (40,227)						
White	18.3 (502)	15.9 (114)	21.7 (949)	24.0 (24,458)						
Black	43.1 (40)	ND	53.6 (124)	47.5 (9,051)						
Asian	31.3 (83)	ND	29.1 (76)	32.7 (1,604)						
Other	48.5 (65)	53.1 (11)	44.7 (106)	45.9 (3,753)						
Latina	44.9 (79)	41.3 (13)	45.9 (150)	45.4 (5,524)						
Non-Latina	20.1 (620)	16.9 (127)	23.1 (1,107)	27.6 (33,988)						

White, Black, Asian and Other races include Latinas.

ND=Not Displayed. Percentages are not calculated and displayed when the count is less than 10.

Source: Pennsylvania Department of Health, Bureau of Health Statistics and Research. Calculations prepared by PHMC.



APPENDIX D: HOUSEHOLD HEALTH SURVEY TABLES



	Table 1. Health Status									
			Service ea		ry Service rea	Bucks County		SEPA		
		2010	2012	2010	2012	2010	2012	2010	2012	
		N	N	N	N	N	N	N	N	
		(%)	(%)	(%)	(%)	(%)	(%)	(%)	(%)	
	Excellent/Very Good/Good	250,600 (90.7)	245,700 (87.0)	74,000 (91.6)	75,000 (90.3)	425,800 (88.7)	421,200 (86.4)	2,577,100 (83.8)	2,623,800 (83.9)	
Health Status	Fair/Poor	25,700	36,800	6,800	8,100	54,400	66,000	498,200	501,900	
	·	(9.3)	(13.0)	(8.4)	(9.7)	(11.3)	(13.6)	(16.2)	(16.1)	
	Diagnosed with mental health	34,400	38,500	9,200	13,200	67,500	75,000	448,900	513,200	
	condition	(12.5)	(13.6)	(11.5)	(15.9)	(14.1)	(15.4)	(14.6)	(16.4)	
	Receiving treatment for mental	17,500	28,000	4,100	9,500	40,300	47,400	276,200	316,100	
Mental Health	health condition	(50.9)	(72.8)	(44.7)	(72.5)	(60.2)	(63.4)	(61.7)	(61.8)	
Wientarricatin	High level of stress	94,900 (34.5)	N/A	32,400 (40.3)	N/A	185,000 (38.8)	N/A	1,141,200 (37.6)	N/A	
	Currently in recovery	14,600	15,100	5,600	5,500	35,900	35,600	275,900	256,600	
	Currently in recovery	(5.3)	(5.4)	(7.0)	(6.6)	(7.5)	(7.4)	(9.0)	(8.3)	
	Overweight	100,100	96,700	29,800	29,600	172,400	159,600	1,075,100	1,074,300	
Body Mass	Overweight	(36.9)	(35.1)	(38.2)	(36.6)	(36.6)	(33.5)	(35.7)	(35.1)	
Index	Obese	49,900	64,800	12,700	16,300	100,800	132,800	791,300	844,100	
	Obese	(18.4)	(23.5)	(16.3)	(20.2)	(21.4)	(27.9)	(26.3)	(27.6)	
	Ever diagnosed with cancer	N/A	28,800 (10.2)	N/A	11,400 (13.8)	N/A	52,900 (10.8)	N/A	273,700 (8.7)	
	From diagraphs and with path and	31,100	40,800	9,300	15,000	68,900	74,700	460,000	501,600	
Chronic Health	Ever diagnosed with asthma	(11.3)	(14.4)	(11.6)	(18.0)	(14.4)	(15.3)	(15.0)	(16.0)	
Conditions	Ever diagnosed with diabetes	25,100	25,500	4,500	5,700	40,100	52,800	334,000	388,800	
	Ever diagnosed with diabetes	(9.1)	(9.0)	(5.6)	(6.9)	(8.4)	(10.8)	(10.9)	(12.4)	
	Ever diagnosed with high blood	73,400	68,000	18,800	18,900	144,100	138,200	969,400	968,800	
	pressure	(26.7)	(24.4)	(23.5)	(22.7)	(30.1)	(28.4)	(31.6)	(31.0)	

Notes: N/A equals not asked

High level of stress is defined as seven of higher on a 10-point scale.

Overweight is defined as having a BMI of 25-29 and obese is defined as having a BMI of 30 or greater.

Source: PHMC's 2010 and 2012 Southeastern Pennsylvania Household Health Surveys



Table 2. Health Insurance& Source of Care										
	Primary Service Area		Secondary Service Area		Bucks County		SEF	PΑ		
	2010	2012	2010	2012	2010	2012	2010	2012		
	N	N	N	N	N	N	N	N		
	(%)	(%)	(%)	(%)	(%)	(%)	(%)	(%)		
Uninsured (18-64)	14,000	13,500	1,000	4,200	34,900	24,700	283,500	300,100		
	(6.4)	(6.3)	(1.6)	(6.8)	(9.1)	(6.5)	(11.4)	(12.2)		
No prescription drug coverage	24,300	36,500	7,700	10,900	40,200	63,000	270,700	577,400		
	(9.3)	(13.2)	(9.9)	(13.3)	(9.0)	(13.1)	(9.8)	(18.6)		
No regular source of care	20,500	20,900	1,600	3,500	37,700	37,600	270,700	349,300		
	(7.4)	(7.4)	(2.0)	(4.2)	(7.8)	(7.7)	(10.3)	(11.2)		

Note: N/A equals not asked

Source: PHMC's 2010 and 2012 Southeastern Pennsylvania Household Health Surveys

Table 3. Cost Barriers to Care									
		/ Service rea	,		Bucks County		SE	PA	
	2010	2012	2010	2012	2010	2012	2010	2012	
In the past year DID NOT	N (%)	N (%)	N (%)	N (%)	N (%)	N (%)	N (%)	N (%)	
Receive health care due to cost	23,000 (8.3)	21,600 (7.7)	7,400 (9.2)	6,000 (7.2)	54,600 (11.3)	50,300 (10.3)	367,800 (12.2)	386,400 (12.4)	
Receive dental care due to cost	54,800 (19.8)	N/A	13,300 (16.5)	N/A	107,300 (22.3)	N/A	740,200 (24.1)	N/A	
Fill prescription due to cost	26,400 (9.5)	28,100 (9.9)	5,900 (7.3)	10,400 (12.5)	71,900 (14.9)	62,900 (12.9)	483,700 (15.7)	459,000 (14.7)	

Note: N/A equals not asked

Source: PHMC's 2010 and 2012 Southeastern Pennsylvania Household Health Surveys



Table 4. Personal Health Behaviors									
		Primary Are			ry Service rea	Bucks	County	SE	EPΑ
I	'	2010	2012	2010	2012	2010	2012	2010	2012
		N (%)	N (%)	N (%)	N (%)	N (%)	N (%)	N (%)	N (%)
Number of fruits and vegetables	0-3 servings	175,800 (65.1)	192,400 (68.5)	54,000 (66.8)	53,300 (64.2)	310,100 (65.8)	341,400 (70.7)	2,152,200 (71.7)	2,274,200 (74.2)
consumed in typical day	4 or more servings	94,400 (34.9)	88,300 (31.5)	26,800 (33.2)	29,700 (35.8)	161,400 (34.2)	141,500 (29.3)	848,900 (28.3)	792,700 (25.8)
How many times eaten at fast	None	181,800 (65.7)	171,200 (60.7)	53,300 (66.0)	57,400 (69.1)	309,300 (64.2)	290,600 (59.6)	1,841,200 (59.9)	1,806,400 (57.9)
food restaurant in past week	2 or more times	36,600 (13.2)	38,600 (13.7)	10,600 (13.1)	8,800 (10.5)	64,000 (13.3)	68,300 (14.0)	474,200 (15.4)	494,800 (15.8)
	None	21,300 (7.7)	27,600 (9.7)	5,500 (6.8)	5,100 (6.2)	40,600 (8.5)	51,600 (10.6)	326,700 (10.7)	352,000 (11.3)
Number of times exercised in past month	1-2 days per week	82,600 (30.0)	95,200 (33.7)	18,700 (23.4)	27,800 (33.5)	143,600 (30.0)	163,200 (33.4)	893,200 (29.2)	1,036,300 (33.1)
	3 or more days per week	171,200 (62.3)	160,100 (56.6)	55,900 (69.8)	50,000 (60.3)	293,600 (61.5)	273,800 (56.0)	1,843,400 (60.2)	1,739,900 (55.6)
Smokes Cigarettes		42,900 (15.6)	33,200 (11.8)	12,400 (15.4)	7,000 (8.5)	90,600 (18.9)	79,700 (16.4)	623,500 (20.3)	568,000 (18.2)
Have tried quitting smoking in past year (among smokers)		24,000 (55.8)	19,800 (60.2)	7,900 (63.4)	5,000 (73.6)	54,700 (60.4)	46,500 (58.4)	358,900 (57.7)	319,600 (56.5)
Consumed 5 or more drinks in past	t month on one or more occasion	N/A	43,600 (26.6)	N/A	12,100 (24.1)	N/A	74,600 (27.6)	N/A	483,800 (29.5)

Note: N/A equals not asked Source: PHMC's 2010 and 2012 Southeastern Pennsylvania Household Health Surveys



	Table 5. Ut	ilization of Se	ervices					
	-	y Service rea		ry Service rea	Bucks	County	SE	EPA .
	2010	2012	2010	2012	2010	2012	2010	2012
In the past year DID NOT	N	N	N	N	N	N	N	N
	(%)	(%)	(%)	(%)	(%)	(%)	(%)	(%)
Visit a health care provider	N/A	31,900 (11.4)	N/A	7,700 (9.5)	N/A	55,300 (11.5)	N/A	417,700 (13.7)
Visit a dentist	53,000	63,200	16,500	15,900	116,000	126,000	926,600	997,300
	(19.1)	(22.3)	(20.5)	(19.2)	(24.2)	(25.8)	(30.2)	(31.9)
DID NOT have the following screenings								
HIV test in the past year	225,000	239,100	63,800	70,900	387,200	396,400	2,314,000	2,355,700
	(85.1)	(87.7)	(81.3)	(86.0)	(84.6)	(84.7)	(78.5)	(77.6)
Blood pressure test in the past year	22,700	24,100	9,100	7,500	40,100	40,500	290,100	324,400
	(8.3)	(8.5)	(11.4)	(9.1)	(8.4)	(8.3)	(9.5)	(10.4)
Colonoscopy in past 10 years (adults 50+)	16,700	24,100	3,900	6,200	32,400	40,300	199,900	238,500
	(15.8)	(21.5)	(13.6)	(18.4)	(17.8)	(20.3)	(18.0)	(20.2)
Pap smear in the past year (women)	53,600	60,500	14,200	15,000	97,300	105,400	618,000	696,800
	(35.9)	(39.4)	(31.1)	(32.8)	(38.4)	(42.2)	(37.9)	(41.9)
Breast exam in the past year (women)	44,700	50,200	9,900	9,600	78,500	85,200	490,200	552,100
	(29.9)	(32.4)	(21.5)	(20.6)	(30.9)	(33.8)	(30.1)	(33.0)
Mammogram in the past year (women 40+)	38,900	40,500	9,900	9,700	64,300	78,200	379,700	419,200
	(36.2)	(35.4)	(31.1)	(27.3)	(34.1)	(41.4)	(34.6)	(36.8)
PSA or rectal exam for prostate cancer in past year (men 45+)	27,600	36,000	5,600	10,100	58,600	66,200	347,800	355,100
	(34.6)	(49.1)	(27.8)	(46.2)	(40.7)	(47.8)	(41.9)	(45.4)

Note: N/A equals not asked

Source: PHMC's 2010 and 2012 Southeastern Pennsylvania Household Health Surveys



	Table 6. Older Adult Health Status								
		Primary Service Secondary Service Area Area		Bucks	County	SEPA			
		2010	2012	2010	2012	2010	2012	2010	2012
		N (%)	N (%)	N (%)	N (%)	N (%)	N (%)	N (%)	N (%)
I I a a lab. Chan	Excellent/Very Good/Good	46,500 (85.3)	46,800 (79.1)	13,800 (85.3)	15,200 (86.3)	73,900 (81.5)	77,700 (79.6)	413,400 (76.7)	442,900 (77.0)
Health Status	Fair/Poor	8,000 (14.7)	12,400 (20.9)	2,400 (14.7)	2,400 (13.7)	16,800 (18.5)	19,900 (20.4)	125,400 (23.3)	132,100 (23.0)
Mental Health	Signs of Depression	4,600 (9.1)	6,700 (12.2)	1,100 (7.3)	2,200 (12.5)	6,400 (7.8)	12,500 (13.4)	52,800 (10.6)	75,400 (14.0)
Activities of	At least one ADL	5,000 (9.2)	7,900 (13.4)	2,000 (12.2)	1,900 (10.9)	8,200 (9.0)	11,800 (11.9)	55,000 (10.2)	69,900 (12.1)
Daily Living	At least one IADL	12,900 (23.6)	13,200 (22.3)	4,900 (30.1)	2,600 (15.0)	18,100 (19.8)	25,600 (26.0)	132,800 (24.5)	165,600 (28.6)

Notes: N/A equals not asked

ADL refers to Activities of Daily Living. IADL refers to Instrumental Activities of Daily Living.

Signs of depression are defined as having four or more depression symptoms on a ten-item scale.

Source: PHMC's 2010 and 2012 Southeastern Pennsylvania Household Health Surveys



	Table 7. Selected Child Health Indicators								
		1	ry Service Area		ry Service rea	Bucks	County	SE'	:PA
	ļ	2010	2012	2010	2012	2010	2012	2010	2012
		N (%)	N (%)	N (%)	N (%)	N (%)	N (%)	N (%)	N (%)
Health Status	Excellent/Very Good/Good	83,100 (97.8)	81,800 (98.4)	25,700 (100.0)	24,200 (97.2)	140,700 (98.6)	136,300 (97.6)	892,600 (96.8)	878,100 (95.4)
Heditii Status	Fair/Poor	1,800 (2.2)	1,300 (1.6)	0 (0)	700 (2.8)	1,900 (1.4)	3,400 (2.4)	29,600 (3.2)	42,000 (4.6)
Body Mass	Overweight	9,000 (16.2)	11,100 (20.0)	1,500 (11.0)	4,500 (25.6)	17,100 (18.4)	16,400 (18.4)	88,200 (15.6)	85,700 (15.3)
Index	Obese	6,500 (11.7)	6,600 (12.0)	1,600 (12.0)	1,400 (8.0)	16,200 (17.4)	12,500 (14.0)	108,500 (19.2)	102,200 (18.2)
No regular source	e of care	1,700 (2.0)	1,400 (1.7)	500 (2.0)	400 (1.6)	4,900 (3.4)	3,300 (2.3)	23,400 (2.5)	27,100 (3.0)
Did not visit dent	tist in the past year	2,800 (3.8)	6,100 (9.0)	600 (2.7)	1,300 (5.8)	8,200 (6.9)	4,500 (3.9)	65,800 (9.1)	68,000 (9.3)

Notes: N/A equals not asked

Overweight is calculated for children 6-17 years and is defined as scoring in the 85th-94th BMI-for-age percentile. Obese is calculated for children 6-17 years and is defined as scoring in the 95th or greater BMI-for-age percentile.

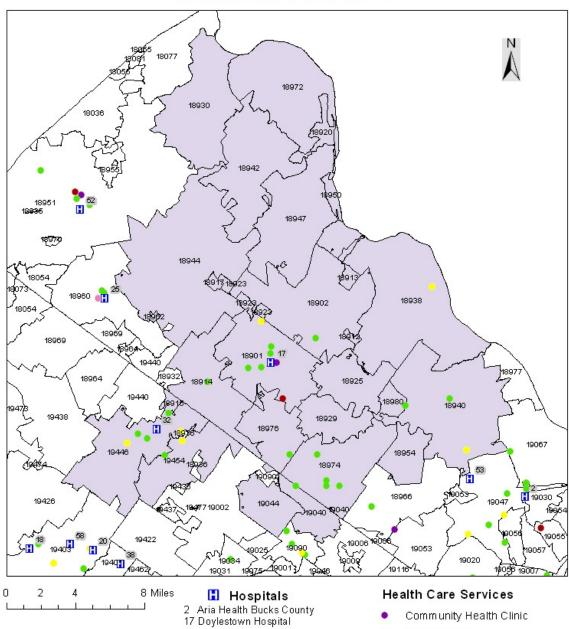
Source: PHMC's 2010 and 2012 Southeastern Pennsylvania Household Health Surveys



APPENDIX E: ASSET MAP



Doylestown Hospital Service Area Health Care Services



Prepared by The Research & Evaluation Group, PHMC; November 2012

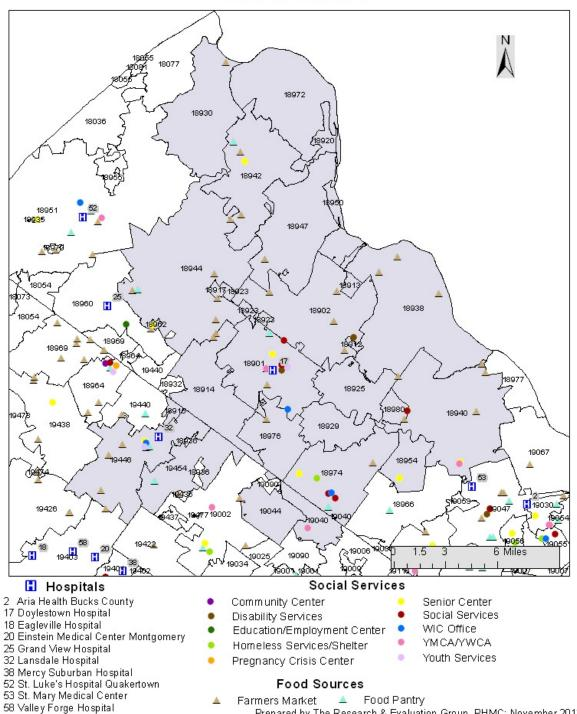
- 18 Eagleville Hospital
 20 Einstein Medical Center Montgomery
 25 Grand View Hospital

- 32 Lansdale Hospital 38 Mercy Suburban Hospital
- 52 St. Luke's Hospital Quakertown
- 53 St. Mary Medical Center 58 Valley Forge Hospital

- Community Health Clinic
- Dental Clinic
- Health Department
- Mental Health/Substance Abuse Service
- Urgent Care Center



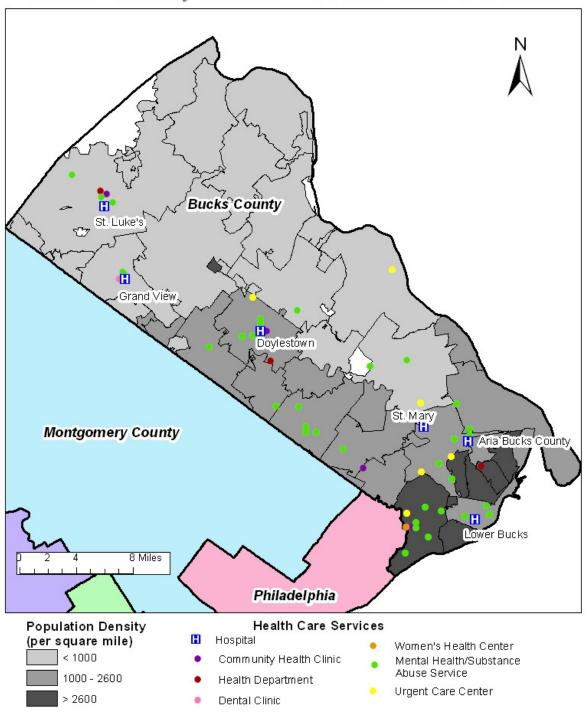
Doylestown Hospital Service Area Social Services



Prepared by The Research & Evaluation Group, PHMC; November 2012



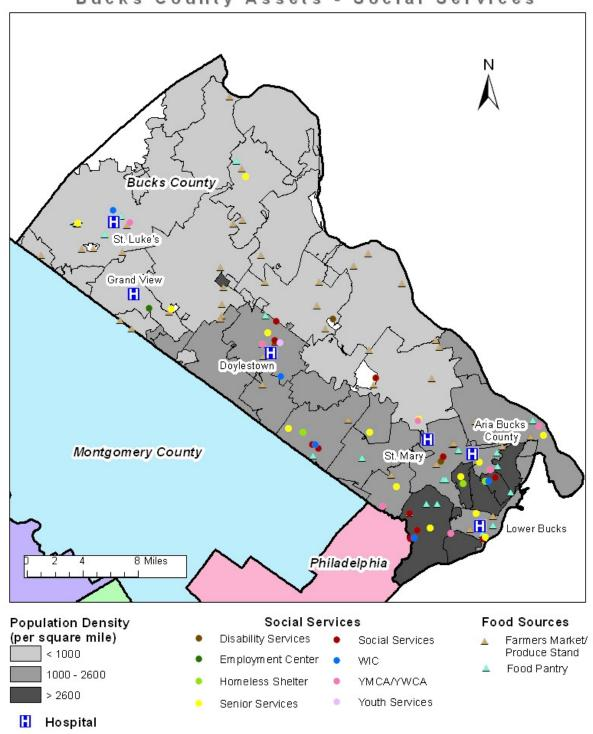
Bucks County Assets - Health Care Services



Unshaded zipcodes are postal or business zipcodes and do not have census population data. Prepared by The Research & Evaluation Group , PHMC; November 2012



Bucks County Assets - Social Services



Unshaded zipcodes are postal or business zipcodes and do not have census population data. Prepared by The Research & Evaluation Group , PHMC; November 2012





Hospitals - Bucks County									
Name	Address	City	State	Zip	Туре				
Aria Health Bucks County	380 N Oxford Valley Road	Langhorne	PA	19047	Hospitals				
Doylestown Hospital	595 West State St	Doylestown	PA	18901	Hospitals				
Grand View Hospital	700 Lawn Ave	Sellersville	PA	18960	Hospitals				
Lower Bucks Hospital	501 Bath Road	Bristol	PA	19007	Hospitals				
St Mary Medical Center	1201 Newtown-Langhorne Road	Langhorne	PA	19047	Hospitals				
St. Luke's Hospital Quakertown	1021 Park Avenue	Quakertown	PA	18951	Hospitals				
Health Assets - Bucks County									
St Mary Children's Health Center	2546 Knights Rd.	Bensalem	PA	19020	Community Health Center				
Ann Silverman Community Health Clinic	595 W. State Street	Doylestown	PA	18901	Community Health Center				
BCHIP Lower Bucks Clinic	2546B Knights Road	Bensalem	PA	19020	Community Health Center				
HealthLink Medical Center	1775 Street Road	Southampton	PA	18966	Community Health Center				
BCHIP Volunteer Doctors Care Upper Bucks	261 California Road	Quakertown	PA	18951	Community Health Center				
Bethanna	1030 Second Street Pike	Southampton	PA	18966	Mental Health/Substance Abuse Center				
Bucks County Mental Health Clinic	1270 New Rodgers Rd	Bristol	PA	19007	Mental Health/Substance Abuse Center				
Bucks County Mental Health/Developmental	600 Louis Drive	Warminster	PA	18974	Mental Health/Substance Abuse Center				
Bucks County Health Department Doylestown	1282 Almshouse Road	Doylestown	PA	18901	Health Department				
Bucks County Health Department Levittown	7321 New Falls Road	Levittown	PA	19055	Health Department				
Bucks County Health Department Quakertown	261 California Road	Quakertown	PA	18951	Health Department				
BCHIP Children's Dental Program	700 Lawn Ave	Sellersville	PA	18960	Dental Care				
Mother Bachmann Maternity Center	2560 Knights Road	Bensalem	PA	19020	Women's Health Center				
Penndel Mental Health Center Inc	1517 Durham Road	Penndel	PA	19047	Mental Health/Substance Abuse Center				
Phildelphia Mental Health Clinic	2288 Second St Pike	Newtown	PA	18940	Mental Health/Substance Abuse Center				
Catholic Social Services	3400 Bristol Pike	Bensalem	PA	19020	Mental Health/Substance Abuse Center				
Delaware Valley Children's Center	2288 Second Street Pike	Wrightown	PA	18940	Mental Health/Substance Abuse Center				
Delta Community Supports Inc	720 Johnsville Blvd	Warminster	PA	18974	Mental Health/Substance Abuse Center				
Family Services Association of Bucks County	312 West Broad Street	Quakertown	PA	18951	Mental Health/Substance Abuse Center				
Family Services Association of Bucks County	708 Sjady Retreat Rd	Doylestown	PA	18901	Mental Health/Substance Abuse Center				
Family Services Association of Bucks County	4 Cornerstone Drive	Langhorne	PA	19047	Mental Health/Substance Abuse Center				
Foundations Behavioral Health System	833 East Butler Avenue	Doylestown	PA	19801	Mental Health/Substance Abuse Center				
Ivyland Counseling Center	1210 Old York Road	Warminster	PA	18974	Mental Health/Substance Abuse Center				
Lenape Valley Foundawtion	500 N West Street	Doylestown	PA	18901	Mental Health/Substance Abuse Center				
Maternal Child Consortium Inc.	800 Clarmont Avenue	Bensalem	PA	19020	Mental Health/Substance Abuse Center				
New Life of Community Health Services Inc	3103 Hulmeville Road	Bensalem	PA	19020	Mental Health/Substance Abuse Center				
Pan American Mental Health Services Inc.	One North Wilson Avenue	Bristol	PA	19007	Mental Health/Substance Abuse Center				
Project Transition	One Highland Drive	Chalfont	PA	18914	Mental Health/Substance Abuse Center				
Live Well Services Inc	203 Floral Vale Boulevard	Yardley	PA	19067	Mental Health/Substance Abuse Center				



New Vitae Inc	16-18 South Main Street	Quakertown	PA	18951	Mental Health/Substance Abuse Center
NHS Bucks County	2260 Cabot Blvd W	Langhorne	PA	19047	Mental Health/Substance Abuse Center
NHS Human Services	600 Louis Drive	Warminster	PA	18974	Mental Health/Substance Abuse Center
Penn Foundation Behavioral Health Service	807 Lawn Avenue	Sellersville	PA	18960	Mental Health/Substance Abuse Center
Project Transition	1700 Street Road	Warrington	PA	18976	Mental Health/Substance Abuse Center
Reach Intensive Psychiatric Rehabilition	712 Lawn Avenue	Sellersville	PA	18960	Mental Health/Substance Abuse Center
Reach Out Foundation of Bucks County: Dua	152 Monroe Street	Penndel	PA	19047	Mental Health/Substance Abuse Center
The Light Program Inc.	711 Hyde Park	Doylestown	PA	18901	Mental Health/Substance Abuse Center
Today, Inc.	1990 North Woodbourne Road	Newtown	PA	18940	Mental Health/Substance Abuse Center
Today, Inc.: Prevention Services	3103 Hulmeville Road	Bensalem	PA	19020	Mental Health/Substance Abuse Center
Libertae Halfway House	5245 Bensalem Boulevard	Bensalem	PA	19020	Mental Health/Substance Abuse Center
Livengrin Foundation	4833 Hulmeville Road	Bensalem	PA	19020	Mental Health/Substance Abuse Center
Pyramid Healthcare Quakertown	2705 Old Bethlehem Pike	Quakertown	PA	18951	Mental Health/Substance Abuse Center
Southern Bucks Recovery Community Center	1230 Veterans Highway	Bristol	PA	19007	Mental Health/Substance Abuse Center
Women?s Recovery Community Center	25 Beulah Road	New Britain	PA	18901	Mental Health/Substance Abuse Center
Aldie Counseling Center	2291 Cabot Boulevard West	Langhorne	PA	19047	Mental Health/Substance Abuse Center
No Longer Bound, Inc	1230 Norton Ave	Bristol	PA	19007	Mental Health/Substance Abuse Center
CVS Minute Clinic	1456 Ferry Rd.	Doylestown	PA	18901	Urgent Care Center
CVS Minute Clinic	200 S. Lincoln Ave.	Newtown	PA	18940	Urgent Care Center
CVS Minute Clinic	302 Bridge St.	New Hope	PA	18938	Urgent Care Center
Advanced Urgent Care Center	1413 E. Lincoln Highway	Levittown	PA	19056	Urgent Care Center
Advanced Urgent Care	1415 E. Lincoln Highway	Langhorne	PA	19047	Urgent Care Center
Allment Comprehensive Care Center	2966 Street Rd	Bensalem	PA	19020	Urgent Care Center
	Social Assets - Bucks	County			
				Zip	
Name	Address	City	State	Code	Туре
BARC Developmental Services	4950 York Road	Holicong	PA	18928	Disability Services
Community Options	340 East Maple Avenue	Langhorne	PA	19047	Disability Services
Shared Support Inc	258 W Ashland Street	Doylestown	PA	18901	Disability Services
Woods Services Inc	RTS 213 & 413	Langhorne	PA	19047	Disability Services
Wellspring Clubhouse	700 South Main Street	Sellersville	PA	18960	Education/Employment Center
Family Resource Center	2546 Knights Road	Bensalem	PA	19020	Social Services
Kelly Family Center	2 Canals End Road	Bristol	PA	19007	Social Services
Kelly Family Center	4 Cornerstone Dirve	Langhorne	PA	19047	Social Services
YWCA Bucks Landing Family Center	120 E. Street Road	Warminster	PA	18974	Social Services
YWCA Bucks Meadow Family Center	3131 Knights Road	Bensalem	PA	19020	Social Services
YWCA Country Commons Family Center	3338 Richlieu Road	Bensalem	PA	19020	Social Services
YWCA Creekside Family Center	2500 Knights Road	Bensalem	PA	19020	Social Services
American Red Cross Lower Bucks County Homeless Shelter	1909 Veteran?s Highway	Levittown	PA	19056	Homeless Shelter
Timerican rica cross Lower Backs County Homeless Sherter	2505 100011151116111147				



Valley Youth House 800 N York Rd Warminster PA 18974 Homeless Shelter Benjamin H. Wilson Senior Center 580 Delmont Ave. Warminster PA 18974 Senior Services Bensalem Senior Citizens Center 1850 Byberry Road Bensalem FA 19020 Senior Services Bristol Township Senior Center 2501 Bath Road, Bristol PA 19020 Senior Services Central Bucks Senior Center 7700 Shady Retreat Rd. Doylestown PA 18901 Senior Services Central Bucks Senior Center 7700 Shady Retreat Rd. Doylestown PA 18901 Senior Services Chandler Hall Health Services, Inc. 99 Barclay Street Newtown PA 18901 Senior Services Chandler Hall Health Services, Inc. 8040 Easton Road Oltswille PA 18942 Senior Services Eastern Upper Bucks Senior, Inc. 8040 Easton Road Oltswille PA 18942 Senior Services Senior Center 282 Trenton Road Fairless Hills PA 19030 Senior Services University Senior Service Senior Center 242 Trenton Road Fairless Hills PA 19007 Senior Services Middledown Senior Citizens Center 2142 Trenton Rd. Levittown PA 19007 Senior Services Middledown Senior Citizens Center 2142 Trenton Rd. Levittown PA 19007 Senior Services Neshaminy Senior Citizens Center 31 E. Cleveland Ave. Morrisville PA 19056 Senior Services Neshaminy Senior Citizens Center 1842 Brownsville Rd. Trevose PA 19057 Senior Services Northampton Township Senior Center 165 Township Road Richboro PA 18954 Senior Services Pennridge Senior Center 166 E. Main St. Silverdale PA 18954 Senior Services Department of Worth Morth Social Services Agency 4259 West Swamp Rd Doylestown PA 18902 Senior Services Bucks County Housing Group, Inc 2324 Second Street Pike Wrightstown PA 18901 Social Services Bucks County Housing Group, Inc 2324 Second Street Pike Wrightstown PA 18901 Social Services Bensalem WIC Clinic 2546 Knights Road Doylestown PA 18901 WiC Condition PA 18901 WiC Wicker PA 18901 Wicker PA 18901 Wicker PA 18901 Wick	Bucks County Homeless Shelter	7301 New Falls Road	Levittown	PA	19055	Homeless Shelter
Benjamin H. Wilson Senior Center	Bucks County Housing Group, Inc.	2324 Second Street Pike	Wrightstown	PA	18940	Homeless Shelter
Bensalem Senior Citizens Center 1850 Byberry Road Bensalem PA 19020 Senior Services Bristot Township Senior Center 2501 Bath Road, Bristot PA 19007 Senior Services Central Bucks Senior Center 700 Shady Retreat Rd. Doylestown PA 18901 Senior Services Chandler Hall Health Services, Inc. 99 Barclay Street Newtown PA 18900 Senior Services Chandler Hall Health Services, Inc. 8000 Easton Road Ottsville PA 18942 Senior Services Eastern Upper Bucks Senior, Inc. 8000 Easton Road Ottsville PA 18942 Senior Services Eastern Upper Bucks Senior, Activity Center 822 Trenton Road Fairless Hills PA 19030 Senior Services Lower Bucks Senior Activity Center Wood and Mulberry Sts. Bristol PA 19007 Senior Services Middletown Senior Citizens Center 2142 Trenton Rd. Levittown PA 19066 Senior Services Middletown Senior Citizens Center 31 E. Cleveland Ave. Morrisville PA 19056 Senior Services Neshaminy Senior Citizens Center 31 E. Cleveland Ave. Morrisville PA 19053 Senior Services Neshaminy Senior Citizens Center 1842 Brownsville Rd. Trevose PA 19053 Senior Services Northampton Township Senior Center 165 Township Road Richboro PA 18954 Senior Services Pennidge Senior Center 166 L. Main St. Silverdale PA 18954 Senior Services Upper Bucks Senior Citizens Center 166 L. Main St. Silverdale PA 18954 Senior Services Bucks County Children and Youth Social Services Agency 4259 West Swamp Rd Doylestown PA 18930 Social Services Bucks County Housing Group, Inc 2324 Second Street Pike Wrightstown PA 18901 Social Services Bucks County Housing Group, Inc 2324 Second Street Pike Wrightstown PA 18901 Social Services Benselem WIC Clinic 2546 Knights Road Bensalem PA 19020 WIC Doylestown WIC Clinic 2546 Knights Road Bensalem PA 19020 WIC Doylestown WIC Clinic 321 New Falls Road Levitrown PA 18951 WIC Clinic 321 New Falls Road Levitrown PA 18951 WIC Clinic 321 New Falls Road Levitrown PA 18951 WIC Clinic 321 New Falls Road Clinic PA 18951 WIC Clinic PA 18951 WIC Clinic PA 18951 WIC Clinic PA 18950 WIC Clinic PA 18950 WIC PA 18950 WIC PA 18950 WIC PA 1895	Valley Youth House	800 N York Rd	Warminster	PA	18974	Homeless Shelter
Bristol Township Senior Center 250 Bath Road, Bristol PA 19007 Senior Services Central Blucks Senior Center 700 Shady Retreat Rd. Doylestown PA 18901 Senior Services Chandler Hall Health Services, Inc. 99 Barclay Street Newtown PA 18901 Senior Services Chandler Hall Health Services, Inc. 99 Barclay Street Newtown PA 18940 Senior Services Castern Upper Bucks Seniors, Inc. 8040 Easton Road Ottsville PA 18942 Senior Services Falls Township Senior Center 282 Trenton Road Fairless Hills PA 19030 Senior Services Clower Bucks Senior Activity Center Wood and Mulberry Sts. Bristol PA 19007 Senior Services Middletown Senior Citizens Center 2142 Trenton Rd. Levittown PA 19056 Senior Services Morriswille Senior Service Center 31 E. Cleveland Ave. Morriswille PA 19057 Senior Services Northampton Township Senior Citizens Center 1842 Brownswille Rd. Trevose PA 19053 Senior Services Northampton Township Senior Center 1842 Brownswille Rd. Trevose PA 19053 Senior Services Northampton Township Senior Center 146 E. Main St. Silverdale PA 18952 Senior Services Upper Bucks Senior Citizens Center 146 E. Main St. Silverdale PA 18962 Senior Services Upper Bucks Senior Citizens Center 2138 Millford Square Pike Millford PA 18337 Senior Services Bucks County Housing Group, Inc 2324 Second Street Pike Wrightstown PA 18902 Social Services Bucks County Housing Group, Inc 2324 Second Street Pike Wrightstown PA 18901 Social Services Child Home & Community 144 Wood Street Doylestown PA 18901 Social Services Doylestown PA 18901 Wilc Doylestown PA 189	Benjamin H. Wilson Senior Center	580 Delmont Ave.	Warminster	PA	18974	Senior Services
Central Bucks Senior Center 700 Shady Retreat Rd. Doylestown PA 18901 Senior Services Chandler Hall Health Services, Inc. 99 Barday Street Newtown PA 18940 Senior Services Eastern Upper Bucks Senior, Senior, Senior Services PA 18940 Senior Services PA 19007 Senior Services PA 18940 Senior Services PA 19007 Senior Services PA 18940 Senior Services PA 19007 Senior Services PA 18007 Senior Services PA 19007 Senior Servic	Bensalem Senior Citizens Center	1850 Byberry Road	Bensalem	PA	19020	Senior Services
Chandler Hall Health Services, Inc. 99 Barclay Street Newtown PA 18940 Senior Services 83040 Easton Road Ottsville PA 18942 Senior Services PA 18942 Senior Services PA 18942 Senior Services PA 18943 Senior Services PA 18945 Senior Services 189518 Township Senior Center 282 Trenton Road Pairless Hills PA 19007 Senior Services Middletown Senior Activity Center Wood and Mulberry Sts. Bristol PA 19007 Senior Services Middletown Senior Citizens Center 2142 Trenton Rd. Levittown PA 19056 Senior Services Middletown Senior Citizens Center 31 E. Cieveland Ave. Morrisville Senior Service Center Alex Brownsylle Rd. Trevose PA 19053 Senior Services Northampton Township Senior Center 1842 Brownsylle Rd. Trevose PA 18954 Senior Services Northampton Township Senior Center 145 E. Main St. Silverdale PA 18954 Senior Services PA 18954 Senior Services PA 18954 Senior Services 1842 Brownsylle Rd. Trevose PA 18954 Senior Services PA 18954 Senior Services PA 18954 Senior Services PA 18955 Senior Services PA 18954 Senior Services PA 18954 Senior Services PA 18954 Senior Services PA 18955 Senior Services PA 18955 Senior Services PA 18955 Senior Services PA 18955 Senior Services PA 18956 Senior Services PA 18956 Senior Services PA 18956 Senior Services PA 18957 Senior Services PA 18957 Senior Services PA 18958 Senior Services PA 18958 Senior Services PA 18958 Senior Services PA 18950 Senior Ser	Bristol Township Senior Center	2501 Bath Road,	Bristol	PA	19007	Senior Services
Eastern Upper Bucks Seniors, inc. 8040 Easton Road Ottsville PA 18942 Senior Services Falls Township Senior Center 282 Trenton Road Fairless Hills PA 19030 Senior Services Model Senior Activity Center Wood and Mulberry Sts. Bristol PA 19007 Senior Services Middletown Senior Citizens Center 2142 Trenton Rd. Levittown PA 19056 Senior Services Morrisville Senior Service Center 31 E. Cleveland Ave. Morrisville PA 19067 Senior Services Morrisville Senior Service Center 31 E. Cleveland Ave. Morrisville PA 19067 Senior Services Morrisville Senior Citizens Center 1842 Brownsville Rd. Trevose PA 19053 Senior Services Northampton Township Senior Center 165 Township Road Richboro PA 18954 Senior Services Pennridge Senior Center 166 E. Main St. Silverdale PA 18962 Senior Services Upper Bucks Senior Citizens Center 2183 Milford Square Pike Milford PA 189337 Senior Services Upper Bucks Senior Citizens Center 2183 Milford Square Pike Milford PA 18902 Social Services Bucks County Children and Youth Social Services Agency 4259 West Swamp Rd Doylestown PA 18902 Social Services Upper Bucks Genominity 144 Wood Street Doylestown PA 18901 Social Services Worthsteren Human Services of Bucks County 400 Louis Drive Warminster PA 18974 Social Services Winch Northwestern Human Services of Bucks County 2254 Servinghts Road Bensalem PA 19058 Social Services Bensalem WIC Clinic 2254 Kinghts Road Bensalem PA 19050 WiC Doylestown WIC Clinic 2364 Kinghts Road Doylestown PA 18901 WiC Levittown PA 18901 WiC Central Bucks Family YMCA 2500 Lower St Road Doylestown PA 18901 WiC Central Bucks Family YMCA 1905 Vinc Quakertown PA 18901 VincA/WCA 1905 VincA/WCA 1905 VincA/WCA 401 Fairview Ave Quakertown PA 19030 VinCA/WCA 1906 VincA/WCA 1907 VincA/WCA 1908	Central Bucks Senior Center	700 Shady Retreat Rd.	Doylestown	PA	18901	Senior Services
Falls Township Senior Center 282 Trenton Road Fairless Hills PA 19030 Senior Services Lower Bucks Senior Activity Center Wood and Mulberry Sts. Bristol PA 19007 Senior Services Middletown Senior Citizens Center 2142 Trenton Rd. Levittown PA 19056 Senior Services Morrisville Senior Service Center 31 E. Cleveland Ave. Morrisville PA 19067 Senior Services Morrisville Senior Service Center 31 E. Cleveland Ave. Morrisville PA 19067 Senior Services Neshaminy Senior Citizens Center 1842 Brownsville Rd. Trevose PA 19053 Senior Services Northampton Township Senior Center 165 Township Road Richboro PA 18954 Senior Services Northampton Township Senior Center 165 Township Road Richboro PA 18954 Senior Services Pennridge Senior Center 146 E. Main St. Silverdale PA 18962 Senior Services Upper Bucks Senior Citizens Center 2183 Milford Square Pike Milford PA 18337 Senior Services Upper Bucks Senior Citizens Center 2183 Milford Square Pike Milford PA 18302 Social Services Bucks County Children and Youth Social Services Agency 4259 West Swamp Rd Doylestown PA 18902 Social Services Bucks County Housing Group, Inc 2324 Second Street Pike Wrightstown PA 18901 Social Services Child Home & Community 144 Wood Street Doylestown PA 18901 Social Services Northwestern Human Services of Bucks County 600 Louis Drive Warminster PA 18974 Social Services Northwestern Human Services of Bucks County 600 Louis Drive Warminster PA 19058 Social Services Bensalem WIC Clinic 2546 Knights Road Bensalem PA 19050 WIC Doylestown WIC Clinic 1282 Almhouse Road Doylestown PA 18901 WIC Levittown WIC Clinic 7321 New Falls Road Levittown PA 18901 WIC Levittown WIC Clinic 605 Lougs Drive, Suite 508B Warminster PA 18971 WIC Levitown WIC Clinic 605 Lougs Drive, Suite 508B Warminster PA 18901 YMCA/WCA Uwarminster WIC Clinic 605 Lougs Drive, Suite 508B Warminster PA 18901 YMCA/WCA The Wellness Center 555 S. Oxford Valley Road Fairless Hills PA 19030 YMCA/WCA The Wellness Center 555 S. Oxford Valley Road Fairless Hills PA 19030 YMCA/WCA The Wellness Center PA 19051	Chandler Hall Health Services, Inc.	99 Barclay Street	Newtown	PA	18940	Senior Services
Lower Bucks Senior Activity Center Wood and Mulberry Sts. Bristol PA 19007 Senior Services Middletown Senior Citizens Center 2142 Trenton Rd. Levittown PA 19056 Senior Services Morrisville Senior Service Center 31 E. Cleveland Ave. Morrisville PA 19067 Senior Services Neshaminy Senior Citizens Center 1842 Brownsville Rd. Trevose PA 19053 Senior Services Northampton Township Senior Center 165 Township Road Richboro PA 18954 Senior Services Northampton Township Senior Center 166 Township Road Richboro PA 18954 Senior Services Northampton Township Senior Center 146 E. Main St. Silverdale PA 18962 Senior Services Upper Bucks Senior Citizens Center 146 E. Main St. Silverdale PA 18962 Senior Services Upper Bucks Senior Citizens Center 2183 Milford Square Pike Milford PA 18337 Senior Services Upper Bucks Senior Citizens Center 2183 Milford Square Pike Milford PA 18302 Social Services Bucks County Children and Youth Social Services Agency 4259 West Swamp Rd Doylestown PA 18902 Social Services Bucks County Housing Group, Inc 2324 Second Street Pike Wrightstown PA 18901 Social Services Bucks County Mousing Group, Inc 2324 Second Street Pike Wrightstown PA 18901 Social Services Child Home & Community 144 Wood Street Doylestown PA 18901 Social Services The Salvation Army 215 Appletree Drive Levittown PA 19058 Social Services Bensalem WIC Clinic 2546 Knights Road Bensalem PA 19020 WIC Doylestown WIC Clinic 1282 Almhouse Road Doylestown PA 18901 WIC Quakertown WIC Clinic 261 California Road Quakertown PA 18951 WIC Quakertown WIC Clinic 605 Lougs Drive, Suite 508B Warminster PA 18974 WIC Central Bucks Family YMCA 2500 Lower St Road Doylestown PA 18901 YMCA/YWCA The Wellness Center 555 S. Oxford Valley Rd Fairless Hills PA 19030 YMCA/YWCA The Wellness Center 555 S. Oxford Valley Road Fairless Hills PA 19030 YMCA/YWCA The Hellness Center 555 S. Oxford Valley Road Fairless Hills PA 19030 YMCA/YWCA The Hellness Center 4245 Trevose Road Trevose PA 19051 YMCA/YWCA TWCA Program Outreach Center 4245 Trevose Road Trevose PA	Eastern Upper Bucks Seniors, Inc.	8040 Easton Road	Ottsville	PA	18942	Senior Services
Middletown Senior Citizens Center 2142 Trenton Rd. Levittown PA 19056 Senior Services Morrisville Senior Service Center 31 E. Cleveland Ave. Morrisville PA 19067 Senior Services Northampton Township Senior Center 1842 Brownsville Rd. Trevose PA 19053 Senior Services Northampton Township Senior Center 165 Township Road Richboro PA 18954 Senior Services Northampton Township Senior Center 165 Township Road Richboro PA 18954 Senior Services Pennridge Senior Center 146 E. Main St. Silverdale PA 18962 Senior Services Upper Bucks Senior Citizens Center 2183 Milford Square Pike Milford PA 18933 Senior Services Upper Bucks Senior Citizens Center 2183 Milford Square Pike Milford PA 18930 Social Services Bucks County Children and Youth Social Services Agency 4259 West Swamp Rd Doylestown PA 18902 Social Services Bucks County Housing Group, Inc 2324 Second Street Pike Wrightstown PA 18901 Social Services Bucks County Housing Group, Inc 2324 Second Street Pike Wrightstown PA 18901 Social Services Child Home & Community 144 Wood Street Doylestown PA 18901 Social Services Northwestern Human Services of Bucks County 600 Louis Drive Warminster PA 18974 Social Services The Salvation Army 215 Appletree Drive Levittown PA 19058 Social Services Bensalem WIC Clinic 2546 Knights Road Bensalem PA 19020 WIC Doylestown WIC Clinic 1282 Almhouse Road Doylestown PA 18901 WIC Levittown WIC Clinic 7321 New Falls Road Levittown PA 18901 WIC Quakertown WIC Clinic 605 Lougs Drive, Suite 508B Warminster PA 18974 WIC Central Bucks Family YMCA 2500 Lower 5t Road Doylestown PA 18901 YMCA/YWCA Morrisville MCA Child Care 200 North Pennsylvania Avenue Morrisville PA 19067 YMCA/YWCA The Wellness Center 555 S. Oxford Valley Road Fairless Hills PA 19030 YMCA/YWCA The Wellness Center 555 S. Oxford Valley Road Fairless Hills PA 19030 YMCA/YWCA The Hampton YMCA 401 Fairwe Ave Quakertown PA 18951 YMCA/YWCA TWCA Program Outreach Center 2425 Trevose Road Trevose PA 19053 YMCA/YWCA	Falls Township Senior Center	282 Trenton Road	Fairless Hills	PA	19030	Senior Services
Morrisville Senior Service Center 31 E. Cleveland Ave. Morrisville PA 19067 Senior Services Neshaminy Senior Citizens Center 1842 Brownsville Rd. Trevose PA 19053 Senior Services Northampton Township Senior Center 165 Township Road Richboro PA 18954 Senior Services Northampton Township Senior Center 146 E. Main St. Silverdale PA 18962 Senior Services PA 18964 Senior Services PA 18902 Social Services PA 18903 Social Services PA 18904 Social Services PA 18904 Social Services PA 18904 Social Services PA 18904 Social Services PA 18905 Social Services PA 18904 Social Services PA 18905 Social Services PA 18904 Social Services PA 18905 Social Services PA 18905 Social Services PA 18906 PA 18906 PA 18906 PA 18907 PA	Lower Bucks Senior Activity Center	Wood and Mulberry Sts.	Bristol	PA	19007	Senior Services
Neshaminy Senior Citizens Center 1842 Brownsville Rd. Trevose PA 19053 Senior Services Northampton Township Senior Center 165 Township Road Richboro PA 18954 Senior Services Pennridge Senior Center 146 E. Main St. Silverdale PA 18962 Senior Services Upper Bucks Senior Citizens Center 2183 Milford Square Pike Milford PA 18937 Senior Services Upper Bucks Sonior Citizens Center 2183 Milford Square Pike Milford PA 18902 Social Services Bucks County Children and Youth Social Services Agency 4259 West Swamp Rd Doylestown PA 18902 Social Services Bucks County Housing Group, Inc 2324 Second Street Pike Wrightstown PA 18902 Social Services Bucks County Housing Group, Inc 2324 Second Street Pike Wrightstown PA 18901 Social Services Bucks County Housing Group, Inc 2324 Second Street Pike Wrightstown PA 18901 Social Services Bucks County Housing Group, Inc 2324 Second Street Pike Wrightstown PA 18901 Social Services Bucks County Housing Group, Inc 2324 Second Street Pike Wrightstown PA 18901 Social Services Bucks County Housing Group, Inc 2324 Second Street Pike Wrightstown PA 18901 Social Services Bucks County Mic Clinic 2546 Knights Road Bensalem PA 19058 Social Services Bensalem Wic Clinic 2546 Knights Road Bensalem PA 19020 Wic Doylestown Wic Clinic 1282 Almhouse Road Doylestown PA 18901 Wic Levittown Wic Clinic 2546 Knights Road Levittown PA 19055 Wic Quakertown Wic Clinic 261 California Road Quakertown PA 18951 Wic Quakertown Wic Clinic 261 California Road Quakertown PA 18951 Wic Cutarral Bucks Family YMCA 2500 Lower St Road Doylestown PA 18901 YMCA/YWCA Central Bucks Family YMCA 601 S Oxford Valley Rd Fairless Hills PA 19030 YMCA/YWCA Morrisville YMCA Child Care 200 North Pennsylvania Avenue Morrisville PA 19030 YMCA/YWCA The Wellness Center 555 S. Oxford Valley Road Fairless Hills PA 19030 YMCA/YWCA Wic Alperator Wac Quakertown PA 18951 YMCA/YWCA Thi-Hampton YMCA 401 Fairview Ave Quakertown PA 18951 YMCA/YWCA The Wellness County YMCA 401 Fairview Ave Quakertown PA 19021 YMCA/YWCA The Wellness Ce	Middletown Senior Citizens Center	2142 Trenton Rd.	Levittown	PA	19056	Senior Services
Northampton Township Senior Center 165 Township Road Richboro PA 18954 Senior Services Pennridge Senior Center 146 E. Main St. Silverdale PA 18962 Senior Services Upper Bucks Senior Citizens Center 2183 Milford Square Pike Milford PA 18337 Senior Services Bucks County Children and Youth Social Services Agency 4259 West Swamp Rd Doylestown PA 18902 Social Services Bucks County Housing Group, Inc 2324 Second Street Pike Wrightstown PA 18902 Social Services Bucks County Housing Group, Inc 2324 Second Street Pike Wrightstown PA 18901 Social Services Child Home & Community 144 Wood Street Doylestown PA 18901 Social Services Northwestern Human Services of Bucks County 600 Louis Drive Warminster PA 18974 Social Services The Salvation Army 215 Appletree Drive Levittown PA 19058 Social Services Bensalem WIC Clinic 2546 Knights Road Bensalem PA 19020 WIC Doylestown WIC Clinic 1282 Almhouse Road Doylestown PA 18901 WIC Levittown WIC Clinic 1282 Almhouse Road Levittown PA 19055 WIC Quakertown WIC Clinic 261 California Road Levittown PA 18951 WIC Quakertown WIC Clinic 261 California Road Quakertown PA 18951 WIC Central Bucks Family YMCA 2500 Lower St Road Doylestown PA 18901 YMCA/YWCA Lower Bucks/Fairless Hills Family YMCA 601 S Oxford Valley Rd Fairless Hills PA 19030 YMCA/YWCA Morrisville YMCA Child Care 200 North Pennsylvania Avenue Morrisville PA 19030 YMCA/YWCA Tri-Hampton YMCA 401 Fairview Ave Quakertown PA 18901 YMCA/YWCA TWCA Glen Hollow Community Room 1100 Newportville Road Croydon PA 18901 YMCA/YWCA TWCA Glen Hollow Community Room 1100 Newportville Road Croydon PA 19053 YMCA/YWCA	Morrisville Senior Service Center	31 E. Cleveland Ave.	Morrisville	PA	19067	Senior Services
Pennridge Senior Center 146 E. Main St. Silverdale PA 18962 Senior Services Upper Bucks Senior Citizens Center 2183 Milford Square Pike Milford PA 18337 Senior Services Bucks County Children and Youth Social Services Agency 4259 West Swamp Rd Doylestown PA 18902 Social Services Bucks County Housing Group, Inc 2324 Second Street Pike Wrightstown PA 18900 Social Services Bucks County Housing Group, Inc 2324 Second Street Pike Wrightstown PA 18900 Social Services Child Home & Community 144 Wood Street Doylestown PA 18901 Social Services Child Home & Community 600 Louis Drive Warminster PA 18974 Social Services Northwestern Human Services of Bucks County 600 Louis Drive Warminster PA 18974 Social Services Bensalem WIC Clinic 2546 Knights Road Bensalem PA 19020 WIC Doylestown WIC Clinic 1282 Almhouse Road Doylestown PA 18901 WIC Levittown WIC Clinic 1282 Almhouse Road Doylestown PA 18901 WIC Levittown WIC Clinic 261 California Road Levittown PA 18951 WIC Quakertown WIC Clinic 605 Lou9s Drive, Suite 508B Warminster PA 18974 WIC Central Bucks Family YMCA 2500 Lower St Road Doylestown PA 18951 WIC Lower Bucks/Fairless Hills Family YMCA 601 S Oxford Valley Rd Fairless Hills PA 19030 YMCA/YWCA Morrisville YMCA Child Care 200 North Pennsylvania Avenue Morrisville PA 19030 YMCA/YWCA Thi-Hampton YMCA 401 Fairview Ave Quakertown PA 18951 YMCA/YWCA Upper Bucks County YMCA 401 Fairview Ave Quakertown PA 18951 YMCA/YWCA Tri-Hampton YMCA Community Room 1100 Newportville Road Croydon PA 19051 YMCA/YWCA The County YMCA Control YMCA Control YMCA County YMCA Fairview Ave Quakertown PA 18951 YMCA/YWCA The Oxford Valley Road Fairless PA 19030 YMCA/YWCA Upper Bucks County YMCA 401 Fairview Ave Quakertown PA 18951 YMCA/YWCA The Oxford Valley Road Trevose PA 19053 YMCA/YWCA The Oxford Valley Road Trevose PA 19053 YMCA/YWCA	Neshaminy Senior Citizens Center	1842 Brownsville Rd.	Trevose	PA	19053	Senior Services
Upper Bucks Senior Citizens Center2183 Milford Square PikeMilfordPA18337Senior ServicesBucks County Children and Youth Social Services Agency4259 West Swamp RdDoylestownPA18902Social ServicesBucks County Housing Group, Inc2324 Second Street PikeWrightstownPA18901Social ServicesChild Home & Community144 Wood StreetDoylestownPA18901Social ServicesMorthwestern Human Services of Bucks County600 Louis DriveWarminsterPA18974Social ServicesThe Salvation Army215 Appletree DriveLevittownPA19058Social ServicesBensalem WIC Clinic2546 Knights RoadBensalemPA19020WICDoylestown WIC Clinic1282 Almhouse RoadDoylestownPA18901WICLevittown WIC Clinic7321 New Falls RoadLevittownPA19055WICWarminster WIC Clinic261 California RoadQuakertownPA18971WICWarminster WIC Clinic605 Lou9s Drive, Suite 508BWarminsterPA18971WICCentral Bucks Family YMCA2500 Lower St RoadDoylestownPA18901YMCA/YWCALower Bucks/Fairless Hills Family YMCA601 S Oxford Valley RdFairless HillsPA19030YMCA/YWCAMorrisville YMCA Child Care200 North Pennsylvania AvenueMorrisvillePA19067YMCA/YWCAThe Wellness Center555 S. Oxford Valley RoadFairless HillsPA19030<	Northampton Township Senior Center	165 Township Road	Richboro	PA	18954	Senior Services
Bucks County Children and Youth Social Services Agency Bucks County Housing Group, Inc 2324 Second Street Pike Wrightstown PA 18902 Social Services Bucks County Housing Group, Inc 2324 Second Street Pike Wrightstown PA 18901 Social Services Northwestern Human Services of Bucks County 600 Louis Drive Warminster PA 18974 Social Services Northwestern Human Services of Bucks County 215 Appletree Drive Levittown PA 19058 Social Services Wic Doylestown PA 19058 Social Services Wic Wic Doylestown PA 19058 Social Services Wic Wic Doylestown PA 19058 Wic Doylestown PA 18901 W	Pennridge Senior Center	146 E. Main St.	Silverdale	PA	18962	Senior Services
Bucks County Housing Group, Inc 2324 Second Street Pike Wrightstown PA 18940 Social Services Child Home & Community 144 Wood Street Doylestown PA 18901 Social Services Northwestern Human Services of Bucks County 600 Louis Drive Warminster PA 18974 Social Services The Salvation Army 215 Appletree Drive Levittown PA 19058 Social Services Bensalem WIC Clinic 2546 Knights Road Bensalem PA 19020 WIC Doylestown WIC Clinic 1282 Almhouse Road Doylestown PA 18901 WIC Levittown WIC Clinic 7321 New Falls Road Levittown PA 19055 WIC Quakertown WIC Clinic 261 California Road Quakertown PA 18951 WIC Warminster WIC Clinic 605 Lougs Drive, Suite 508B Warminster PA 18974 WIC Central Bucks Family YMCA 2500 Lower St Road Doylestown PA 18901 YMCA/YWCA Lower Bucks/Fairless Hills Family YMCA 601 S Oxford Valley Rd Fairless Hills PA 19030 YMCA/YWCA Morrisville YMCA Child Care 200 North Pennsylvania Avenue Morrisville PA 19030 YMCA/YWCA Tri-Hampton YMCA 190 Sycamore St Newtown PA 18901 YMCA/YWCA Upper Bucks County YMCA 401 Fairview Ave Quakertown PA 18951 YMCA/YWCA YWCA Glen Hollow Community Room 1100 Newportville Road Croydon PA 19021 YMCA/YWCA YWCA Program Outreach Center 2425 Trevose Road Trevose PA 19053 YMCA/YWCA	Upper Bucks Senior Citizens Center	2183 Milford Square Pike	Milford	PA	18337	Senior Services
Child Home & Community 144 Wood Street Doylestown PA 18901 Social Services Northwestern Human Services of Bucks County 600 Louis Drive Warminster PA 18974 Social Services Levittown PA 19058 Social Services Levittown PA 19058 Social Services PA 19058 Social Services PA 19058 Social Services Levittown PA 19058 Social Services PA 19058 Wilc Doylestown Wilc Clinic 1282 Almhouse Road Doylestown PA 18901 Wilc Levittown Wilc Clinic 261 California Road Quakertown PA 18951 Wilc Warminster Wilc Clinic 605 Lougs Drive, Suite 508B Warminster PA 18974 Wilc Central Bucks Family YMCA 2500 Lower St Road Doylestown PA 18974 Wilc Central Bucks Family YMCA 2500 Lower St Road Doylestown PA 18974 Wilc Central Bucks Family YMCA 2500 Lower St Road Doylestown PA 18974 Wilc Morriswille YMCA Child Care 200 North Pennsylvania Avenue Morriswille PA 19030 YMCA/YWCA Tri-Hampton YMCA 190 Sycamore St Newtown PA 18951 YMCA/YWCA Tri-Hampton YMCA 401 Fairview Ave Quakertown PA 18951 YMCA/YWCA YMCA/YWCA YWCA Glen Hollow Community Room 1100 Newportville Road Trevose PA 19053 YMCA/YWCA	Bucks County Children and Youth Social Services Agency	4259 West Swamp Rd	Doylestown	PA	18902	Social Services
Northwestern Human Services of Bucks County 600 Louis Drive Warminster PA 18974 Social Services Levittown PA 19058 Social Services Levittown Bensalem WIC Clinic 2546 Knights Road Bensalem PA 19020 WIC Doylestown WIC Clinci 1282 Almhouse Road Doylestown PA 18901 WIC Levittown WIC Clinic 7321 New Falls Road Levittown PA 18905 WIC Quakertown WIC Clinic 261 California Road Quakertown PA 18951 WIC Warminster WIC Clinic 605 Lou9s Drive, Suite 508B Warminster PA 18974 WIC Central Bucks Family YMCA 2500 Lower St Road Doylestown PA 18901 YMCA/YWCA Lower Bucks/Fairless Hills Family YMCA 601 S Oxford Valley Rd Fairless Hills PA 19030 YMCA/YWCA Morrisville YMCA Child Care 200 North Pennsylvania Avenue Morrisville PA 19030 YMCA/YWCA Tri-Hampton YMCA 190 Sycamore St Newtown PA 18940 YMCA/YWCA 190 Sycamore St Newtown PA 18940 YMCA/YWCA 190 Sycamore St Newtown PA 18951 YMCA/YWCA YMCA/YWCA 190 Sycamore St Newtown PA 18951 YMCA/YWCA YMCA/YWCA 190 Sycamore St Newtown PA 18940 YMCA/YWCA YMCA/YWCA Tri-Hampton YMCA 401 Fairview Ave Quakertown PA 18951 YMCA/YWCA YMCA/YWCA YMCA Glen Hollow Community Room 1100 Newportville Road Trevose PA 19053 YMCA/YWCA	Bucks County Housing Group, Inc	2324 Second Street Pike	Wrightstown	PA	18940	Social Services
The Salvation Army 215 Appletree Drive Levittown PA 19058 Social Services Bensalem WIC Clinic 2546 Knights Road Bensalem PA 19020 WIC Doylestown WIC Clinic 1282 Almhouse Road Doylestown PA 18901 WIC Levittown WIC Clinic 7321 New Falls Road Levittown PA 19055 WIC Quakertown WIC Clinic 261 California Road Quakertown PA 18951 WIC Warminster WIC Clinic 605 Lou9s Drive, Suite 508B Warminster PA 18974 WIC Central Bucks Family YMCA 2500 Lower St Road Doylestown PA 18901 YMCA/YWCA Lower Bucks/Fairless Hills Family YMCA 601 S Oxford Valley Rd Fairless Hills PA 19030 YMCA/YWCA Morrisville YMCA Child Care 200 North Pennsylvania Avenue Morrisville PA 19067 YMCA/YWCA The Wellness Center 555 S. Oxford Valley Road Fairless Hills PA 19030 YMCA/YWCA Tri-Hampton YMCA 190 Sycamore St Newtown PA 18940 YMCA/YWCA Upper Bucks County YMCA 401 Fairview Ave Quakertown PA 18951 YMCA/YWCA YWCA Glen Hollow Community Room 1100 Newportville Road Croydon PA 19021 YMCA/YWCA YWCA Program Outreach Center 2425 Trevose Road Trevose PA 19053 YMCA/YWCA	Child Home & Community	144 Wood Street	Doylestown	PA	18901	Social Services
Bensalem WIC Clinic 2546 Knights Road Bensalem PA 19020 WIC Doylestown WIC Clinci 1282 Almhouse Road Doylestown PA 18901 WIC Levittown WIC Clinic 7321 New Falls Road Levittown PA 19055 WIC Quakertown WIC Clinic 261 California Road Quakertown PA 18951 WIC Warminster WIC Clinic 605 Lougs Drive, Suite 508B Warminster PA 18974 WIC Central Bucks Family YMCA 2500 Lower St Road Doylestown PA 18901 YMCA/YWCA Lower Bucks/Fairless Hills Family YMCA 601 S Oxford Valley Rd Fairless Hills PA 19030 YMCA/YWCA Morrisville YMCA Child Care 200 North Pennsylvania Avenue Morrisville PA 19067 YMCA/YWCA The Wellness Center 555 S. Oxford Valley Road Fairless Hills PA 19030 YMCA/YWCA Tri-Hampton YMCA 190 Sycamore St Newtown PA 18940 YMCA/YWCA Upper Bucks County YMCA 401 Fairview Ave Quakertown PA 18951 YMCA/YWCA YWCA Glen Hollow Community Room 1100 Newportville Road Croydon PA 19021 YMCA/YWCA YWCA Program Outreach Center 2425 Trevose Road Trevose PA 19053 YMCA/YWCA	Northwestern Human Services of Bucks County	600 Louis Drive	Warminster	PA	18974	Social Services
Doylestown WIC Clinci 1282 Almhouse Road Doylestown PA 18901 WIC Levittown WIC Clinic 7321 New Falls Road Levittown PA 19055 WIC Quakertown WIC Clinic 261 California Road Quakertown PA 18951 WIC Warminster WIC Clinic 605 Lou9s Drive, Suite 508B Warminster PA 18974 WIC Central Bucks Family YMCA 2500 Lower St Road Doylestown PA 18901 YMCA/YWCA Lower Bucks/Fairless Hills Family YMCA 601 S Oxford Valley Rd Fairless Hills PA 19030 YMCA/YWCA Morrisville YMCA Child Care 200 North Pennsylvania Avenue Morrisville PA 19067 YMCA/YWCA Tri-Hampton YMCA 190 Sycamore St Newtown PA 18940 YMCA/YWCA YMCA/YWCA Upper Bucks County YMCA 401 Fairview Ave Quakertown PA 19021 YMCA/YWCA YMCA/YWCA YMCA Glen Hollow Community Room 1100 Newportville Road Trevose PA 19053 YMCA/YWCA	The Salvation Army	215 Appletree Drive	Levittown	PA	19058	Social Services
Levittown WIC Clinic 7321 New Falls Road Levittown PA 19055 WIC Quakertown WIC Clinic 261 California Road Quakertown PA 18951 WIC Warminster WIC Clinic 605 Lou9s Drive, Suite 508B Warminster PA 18974 WIC Central Bucks Family YMCA 2500 Lower St Road Doylestown PA 18901 YMCA/YWCA Lower Bucks/Fairless Hills Family YMCA 601 S Oxford Valley Rd Fairless Hills PA 19030 YMCA/YWCA Morrisville YMCA Child Care 200 North Pennsylvania Avenue Morrisville PA 19067 YMCA/YWCA The Wellness Center 555 S. Oxford Valley Road Fairless Hills PA 19030 YMCA/YWCA Tri-Hampton YMCA 190 Sycamore St Newtown PA 18940 YMCA/YWCA Upper Bucks County YMCA 401 Fairview Ave Quakertown PA 18951 YMCA/YWCA YWCA Glen Hollow Community Room 1100 Newportville Road Croydon PA 19021 YMCA/YWCA YWCA Program Outreach Center 2425 Trevose Road Trevose PA 19053 YMCA/YWCA	Bensalem WIC Clinic	2546 Knights Road	Bensalem	PA	19020	WIC
Quakertown WIC Clinic261 California RoadQuakertownPA18951WICWarminster WIC Clinic605 Lou9s Drive, Suite 508BWarminsterPA18974WICCentral Bucks Family YMCA2500 Lower St RoadDoylestownPA18901YMCA/YWCALower Bucks/Fairless Hills Family YMCA601 S Oxford Valley RdFairless HillsPA19030YMCA/YWCAMorrisville YMCA Child Care200 North Pennsylvania AvenueMorrisvillePA19067YMCA/YWCAThe Wellness Center555 S. Oxford Valley RoadFairless HillsPA19030YMCA/YWCATri-Hampton YMCA190 Sycamore StNewtownPA18940YMCA/YWCAUpper Bucks County YMCA401 Fairview AveQuakertownPA18951YMCA/YWCAYWCA Glen Hollow Community Room1100 Newportville RoadCroydonPA19021YMCA/YWCAYWCA Program Outreach Center2425 Trevose RoadTrevosePA19053YMCA/YWCA	Doylestown WIC Clinci	1282 Almhouse Road	Doylestown	PA	18901	WIC
Warminster WIC Clinic 605 Lou9s Drive, Suite 508B Warminster PA 18974 WIC Central Bucks Family YMCA 2500 Lower St Road Doylestown PA 18901 YMCA/YWCA Lower Bucks/Fairless Hills Family YMCA 601 S Oxford Valley Rd Fairless Hills PA 19030 YMCA/YWCA Morrisville YMCA Child Care 200 North Pennsylvania Avenue Morrisville PA 19067 YMCA/YWCA The Wellness Center 555 S. Oxford Valley Road Fairless Hills PA 19030 YMCA/YWCA Tri-Hampton YMCA 190 Sycamore St Newtown PA 18940 YMCA/YWCA Upper Bucks County YMCA 401 Fairview Ave Quakertown PA 18951 YMCA/YWCA YWCA Glen Hollow Community Room 1100 Newportville Road Croydon PA 19021 YMCA/YWCA YWCA Program Outreach Center 2425 Trevose Road Trevose PA 19053 YMCA/YWCA	Levittown WIC Clinic	7321 New Falls Road	Levittown	PA	19055	WIC
Central Bucks Family YMCA 2500 Lower St Road Doylestown PA 18901 YMCA/YWCA Lower Bucks/Fairless Hills Family YMCA 601 S Oxford Valley Rd Fairless Hills PA 19030 YMCA/YWCA Morrisville YMCA Child Care 200 North Pennsylvania Avenue Morrisville PA 19067 YMCA/YWCA The Wellness Center 555 S. Oxford Valley Road Fairless Hills PA 19030 YMCA/YWCA Tri-Hampton YMCA 190 Sycamore St Newtown PA 18940 YMCA/YWCA Upper Bucks County YMCA 401 Fairview Ave Quakertown PA 18951 YMCA/YWCA YWCA Glen Hollow Community Room 1100 Newportville Road Croydon PA 19021 YMCA/YWCA YMCA/YWCA Trevose PA 19053 YMCA/YWCA	Quakertown WIC Clinic	261 California Road	Quakertown	PA	18951	WIC
Lower Bucks/Fairless Hills Family YMCA 601 S Oxford Valley Rd Fairless Hills PA 19030 YMCA/YWCA Morrisville YMCA Child Care 200 North Pennsylvania Avenue Morrisville PA 19067 YMCA/YWCA The Wellness Center 555 S. Oxford Valley Road Fairless Hills PA 19030 YMCA/YWCA Tri-Hampton YMCA 190 Sycamore St Newtown PA 18940 YMCA/YWCA Upper Bucks County YMCA 401 Fairview Ave Quakertown PA 18951 YMCA/YWCA YWCA Glen Hollow Community Room 1100 Newportville Road Croydon PA 19021 YMCA/YWCA YWCA Program Outreach Center 2425 Trevose Road Trevose PA 19053 YMCA/YWCA	Warminster WIC Clinic	605 Lou9s Drive, Suite 508B	Warminster	PA	18974	WIC
Morrisville YMCA Child Care 200 North Pennsylvania Avenue Morrisville PA 19067 YMCA/YWCA The Wellness Center 555 S. Oxford Valley Road Fairless Hills PA 19030 YMCA/YWCA Tri-Hampton YMCA 190 Sycamore St Newtown PA 18940 YMCA/YWCA Upper Bucks County YMCA 401 Fairview Ave Quakertown PA 18951 YMCA/YWCA YWCA Glen Hollow Community Room 1100 Newportville Road Croydon PA 19021 YMCA/YWCA YWCA Program Outreach Center 2425 Trevose Road Trevose PA 19053 YMCA/YWCA	Central Bucks Family YMCA	2500 Lower St Road	Doylestown	PA	18901	YMCA/YWCA
The Wellness Center 555 S. Oxford Valley Road Fairless Hills PA 19030 YMCA/YWCA Tri-Hampton YMCA 190 Sycamore St Newtown PA 18940 YMCA/YWCA Upper Bucks County YMCA 401 Fairview Ave Quakertown PA 18951 YMCA/YWCA YWCA Glen Hollow Community Room 1100 Newportville Road Croydon PA 19021 YMCA/YWCA YWCA Program Outreach Center 2425 Trevose Road Trevose PA 19053 YMCA/YWCA	Lower Bucks/Fairless Hills Family YMCA	601 S Oxford Valley Rd	Fairless Hills	PA	19030	YMCA/YWCA
Tri-Hampton YMCA190 Sycamore StNewtownPA18940YMCA/YWCAUpper Bucks County YMCA401 Fairview AveQuakertownPA18951YMCA/YWCAYWCA Glen Hollow Community Room1100 Newportville RoadCroydonPA19021YMCA/YWCAYWCA Program Outreach Center2425 Trevose RoadTrevosePA19053YMCA/YWCA	Morrisville YMCA Child Care	200 North Pennsylvania Avenue	Morrisville	PA	19067	YMCA/YWCA
Upper Bucks County YMCA 401 Fairview Ave Quakertown PA 18951 YMCA/YWCA YWCA Glen Hollow Community Room 1100 Newportville Road Croydon PA 19021 YMCA/YWCA YWCA Program Outreach Center 2425 Trevose Road Trevose PA 19053 YMCA/YWCA	The Wellness Center	555 S. Oxford Valley Road	Fairless Hills	PA	19030	YMCA/YWCA
YWCA Glen Hollow Community Room 1100 Newportville Road Croydon PA 19021 YMCA/YWCA YWCA Program Outreach Center 2425 Trevose Road Trevose PA 19053 YMCA/YWCA	Tri-Hampton YMCA	190 Sycamore St	Newtown	PA	18940	YMCA/YWCA
YWCA Program Outreach Center 2425 Trevose Road Trevose PA 19053 YMCA/YWCA	Upper Bucks County YMCA	401 Fairview Ave	Quakertown	PA	18951	YMCA/YWCA
YWCA Program Outreach Center 2425 Trevose Road Trevose PA 19053 YMCA/YWCA	YWCA Glen Hollow Community Room	1100 Newportville Road	Croydon	PA	19021	YMCA/YWCA
Boy Scouts of America 1 Scout Way Doylestown PA 18901 Youth Services	YWCA Program Outreach Center	2425 Trevose Road	Trevose	PA	19053	YMCA/YWCA
	Boy Scouts of America	1 Scout Way	Doylestown	PA	18901	Youth Services



	Food Assets - Bucks (County					
Name Address City State Code Type							
Active Acres Farms	429 Stoopville Road	Newtown	PA	18940	Farmers Market/Produce Stand		
Amish Bristol Market	498 Green Lane	Bristol	PA	19007	Farmers Market/Produce Stand		
Bedminster Orchard	1024 Kellers Church Road	Perkasie	PA	18944	Farmers Market/Produce Stand		
Bolton Farm Market	1005 Main Street	Silverdale	PA	18962	Farmers Market/Produce Stand		
Bristol Amish Market LLC	498 Green Lane	Bristol	PA	19007	Farmers Market/Produce Stand		
Brumbaugh's Farm	2575 County Line Road	Telford	PA	18969	Farmers Market/Produce Stand		
Charlann Farms FS	586 Stony Hill Rd	Yardley	PA	19067	Farmers Market/Produce Stand		
Deep Well Farm	1400 Fennel Road	Pennsburg	PA	18073	Farmers Market/Produce Stand		
Deere Acres	2165 Trumbauersville Road	Quakertown	PA	18951	Farmers Market/Produce Stand		
Doylestown FM	West State Street & Hamilton Aven	Doylestown	PA	18901	Farmers Market/Produce Stand		
Eastburn Farm	1085 Durham Road	Pineville	PA	18946	Farmers Market/Produce Stand		
Fairless Hills Produce Center	636 Lincoln Highway	Fairless Hills	PA	19030	Farmers Market/Produce Stand		
Field Karen & Mike	97 Styer's Lane	Langhorne	PA	19047	Farmers Market/Produce Stand		
Hellerick's Family Farm	5500 Easton Road	Doylestown	PA	18902	Farmers Market/Produce Stand		
Indian Valley Farmers Market	Main Street and Penn Avenue	Telford	PA	18969	Farmers Market/Produce Stand		
Langhorne FM	E Richardson Ave	Langhorne	PA	19047	Farmers Market/Produce Stand		
Lapinski Farm	1003 Middle Road	Dublin	PA	18917	Farmers Market/Produce Stand		
Manoff Market Gardens	3157 Comfort Road	Solebury	PA	18963	Farmers Market/Produce Stand		
Maximucks Farm Market	5793 Long Lane Road	Doylestown	PA	18902	Farmers Market/Produce Stand		
Mccardles Holiday Farm	4316 Mechanicsville Road	Mechanicsville	PA	18934	Farmers Market/Produce Stand		
Milk House Farm	1118 Slack Rd	Newtown	PA	18940	Farmers Market/Produce Stand		
Myerov Family Farm	306 Elephant Rd	Perkasie	PA	18944	Farmers Market/Produce Stand		
New Hope FM	182 W Bridge St	New Hope	PA	18938	Farmers Market/Produce Stand		
None Such Farm Market	4458 York Road	Buckingham	PA	18912	Farmers Market/Produce Stand		
Ottisville Farm	8230 Easton Rd	Ottsville	PA	18942	Farmers Market/Produce Stand		
Penn Vermont Fruit Farm	831 Rolling Hills Road	Bedminster	PA	18910	Farmers Market/Produce Stand		
Penn View Farm	1433 Broad Street	Perkasie	PA	18944	Farmers Market/Produce Stand		
Perkasie Farmers Market	7th & Market St	Perkasie	PA	18944	Farmers Market/Produce Stand		
Playwicki Farm Farmers Market	2350 Bridgetown Pike	Feasterville	PA	19053	Farmers Market/Produce Stand		
Plumsteadville Grange Farm Market	5901 Route 611, Easton Road	Plumsteadville	PA	18947	Farmers Market/Produce Stand		
Produce Connection	851 New Rodgers Road	Bristol	PA	19007	Farmers Market/Produce Stand		
Quakertown Farmers Market	201 Station Road	Quakertown	PA	18951	Farmers Market/Produce Stand		
Snipes Farm	890 West Bridge Street	Morrisville	PA	19067	Farmers Market/Produce Stand		
Snipes Farm & Education Center	890 West Bridge Street	Morrisville	PA	19067	Farmers Market/Produce Stand		
Solebury Orchards	3325 Creamery Road	New Hope	PA	18938	Farmers Market/Produce Stand		
Solly Brothers	707 Almshouse Rd	Ivyland	PA	18974	Farmers Market/Produce Stand		



Styer Orchard Inc	97 Styers Lane	Langhorne	PA	19047	Farmers Market/Produce Stand
Suelke's Roadstand	1912 Old York Route 309	Sellersville	PA	18960	Farmers Market/Produce Stand
Sunflower Kings Farm	1455 Benner School Road	Trumbauersville	PA	18970	Farmers Market/Produce Stand
Sunflower King's Farm	State & Hamilton St	Doylestown	PA	18901	Farmers Market/Produce Stand
Tabora Farm and Orchard	1104 Upper Stump Road	Chalftont	PA	18914	Farmers Market/Produce Stand
The Market at DelVal College	2100 Lower State Road	Doylestown	PA	18901	Farmers Market/Produce Stand
The Market At Styer Orchards	1121 Woodbourne Road	Langhorne	PA	19047	Farmers Market/Produce Stand
Thorpe Farmstand And Garden Center	371 Stoneybrook Road	Newtown	PA	18940	Farmers Market/Produce Stand
Traugers FM	335 Island Rd	Kintnersville	PA	18930	Farmers Market/Produce Stand
Wildemore Farm	977 Upper Stump Road	Chalftont	PA	18914	Farmers Market/Produce Stand
Winding Brook Farm LLC	3014 Bristol Road	Warrington	PA	18976	Farmers Market/Produce Stand
Windy Srpings Farm	RT 663	Milford Square	PA	18935	Farmers Market/Produce Stand
Wrightstown FM	2203 Second St Pike	Wrightstown	PA	18940	Farmers Market/Produce Stand
Bristol Borough Community Action Group, I	99 Wood Street	Bristol	PA	19007	Food Pantry
Cares Cupboard	152 Monroe Avenue	Penndel	PA	19047	Food Pantry
Coordinating Council of Health and Welfar	73 Downey Drive	Warminster	PA	18974	Food Pantry
Country Commons Family Center Food Pantry	3338 Richlieu Rd	Bensalem	PA	19020	Food Pantry
Doylestown Food Pantry	470 Old Dublin Pike	Doylestown	PA	18901	Food Pantry
Emergency Relief Association of Lower Buc	8525 New Falls Road	Levittown	PA	19054	Food Pantry
Family Service Association of Bucks Count	4 Cornerstone Dr.	Langhorne	PA	19047	Food Pantry
Greater Works Food Pantry	5918 Hulmeville Road	Bensalem	PA	19020	Food Pantry
Heaven's Bounty	455 Trumbauersville Road	Quakertown	PA	18951	Food Pantry
Jesus Focus Ministry	1150 Bristol Road	Southhampton	PA	18966	Food Pantry
Loaves and Fishes Pantry	840 Trenton Road	Fairless Hills	PA	19030	Food Pantry
Mary's Cupboard	100 Levittown Parkway	Levittown	PA	19054	Food Pantry
Milford Square Shelter	2155 Milford Square Pike	Milford	PA	18935	Food Pantry
Morrisville Presbyterian Church	771 N. Pennsylvania Avenue	Morrisville	PA	19067	Food Pantry
New Britain Baptist Church Food Larder	Route 202 & Tamanend Avenue	New Britain	PA	18901	Food Pantry
No Longer Bound Bristol	5723 Watson & Norton Ave.	Bristol	PA	19007	Food Pantry
Penndel Food Pantry	349 Durham Road	Penndel	PA	19047	Food Pantry
Pennridge	306 North 5th Street,	Perkasie	PA	18944	Food Pantry
Quakertown Food Pantry Quakertown,PA	50 North 4th Street	Quakertown	PA	18951	Food Pantry
Soulfull Blessings Bristol	640 Race Street	Bristol	PA	19007	Food Pantry
The Lord's Pantry	4050 Durham Road	Ottsville	PA	18942	Food Pantry
Tifereth Israel Food Pantry	2909 Bristol Rd.	Bensalem	PA	19020	Food Pantry
	· · · · · · · · · · · · · · · · · · ·	· · · · · · · · · · · · · · · · · · ·			

			# Set Up &	#Medicare	#Medicaid	Percent
	Organizati	#Licensed	Staffed	Certified	Certified	Beds
Nursing Home	on Type*	Beds**	Beds	Beds	Beds	Occupied
Bucks County						
ATTLEBORO NURSING & REHAB CENTER	25	179	179	179	179	97.2
BELLE HAVEN	24	59	57	59	59	79.5
BRIARLEAF NURSING & CONVALESCENT CTR IN	25	178	178	178	178	98.3
BUCKINGHAM VALLEY REHAB & NURSING CENTE	25	130	130	130	130	96.0
CHANDLER HALL HEALTH SERVICES	21	53	53	53	53	97.2
CHRISTS HOME RETIREMENT CENTER	21	24	24	24	24	93.2
CRESTVIEW CENTER	25	180	179	180	180	96.1
FOX SUBACUTE CENTER	25	60	60	60	60	90.0
GOLDEN LIVING CENTER DOYLESTOWN	25	120	120	120	120	93.9
GREENLEAF NURSING & CONVALESCENT CENTER	25	130	130	130	130	96.2
HERITAGE TOWERS	21	60	60	60	60	96.8
LANGHORNE GARDENS REHAB & NURSING CTR	25	120	120	120	120	93.9
LIFEQUEST NURSING CENTER	21	140	140	140	140	93.5
LUTHERAN COMMUNITY AT TELFORD	21	75	75	75	75	96.0
MAJESTIC OAKS	24	180	180	180	180	96.1
MANORCARE HEALTH SERVICES YARDLEY	25	150	150	150	150	91.6
MASONIC VILLAGE AT WARMINSTER	22	28	28	28	28	97.8
NESHAMINY MANOR HOME	12	360	360	360	360	98.2
PENNSWOOD VILLAGE	21	53	53	53	53	96.9
PHOEBE RICHLAND HEALTH CARE CENTER	21	143	120	143	143	96.3
PICKERING MANOR HOME	21	47	47	47	47	95.8
PINE RUN HEALTH CENTER	21	127	74	127	127	88.6
QUAKERTOWN CENTER	25	138	138	138	138	94.6
RENAISSANCE GARDENS AT ANNS CHOICE	21	66	66	66	0	86.7
RICHBORO REHAB & NURSING CENTER	25	82	82	82	82	93.8
ROCKHILL MENNONITE COMMUNITY	20	90	90	90	90	96.1
SILVER LAKE CENTER	21	174	174	174	174	94.0
STATESMAN HEALTH & REHABILITATION CTR	25	101	101	101	101	95.6
TWINING HALL	21	82	82	82	0	87.5
VALLEY MANOR NURSING & REHAB CENTER	25	180	180	180	180	97.5
WILLOWBROOKE COURT AT SOUTHAMPTON ESTAT	22	120	120	120	0	87.7
WOOD RIVER VILLAGE NURSING CENTER	25	17	17	17	0	87.3
COUNTY TOTAL	-	3,646	3,567	3,646	3,308	94.7



APPENDIX F: SIGNIFICANCE TABLES



Comparison of Doylestown Hospital's Service Area to Remainder of SEPA

Adults

Health Measure	
In recovery for alcohol or other drugs	.001
In fair or poor health	.01
Ever diagnosed with asthma	ns
Ever diagnosed with diabetes	.01
Ever diagnosed with cancer	ns
Ever diagnosed with high blood pressure	.001
Currently has health insurance (ages18-64)	.001
Currently has prescription drug coverage	.001
Has a regular source of healthcare	.001
Did not fill prescription in past year due to cost.	.001
Did not receive care in past year due to cost	.001
Overweight or obese (BMI 25 or higher)	.05
Fewer than 4 servings of fruits and vegetables per day	.001
Consumed fast food two or more times in past week	ns
Fewer than 3 days with 30 minutes of exercise per week in past month	ns
Currently smokes cigarettes	.001
Tried to quit smoking in past year	ns
Problem drinking (5+ drinks in a day during past month)	.05
Visits to healthcare provider in past year	.001
Dental visit in past year	.001
Blood pressure taken in past year	ns
Pap test in past year (female)	ns
Breast exam in past year (female)	ns
Mammogram in past year (female 40+)	ns
Prostate screening in past year (male 45+)	ns
Colonoscopy or sigmoidoscopy in past year (50+)	ns

Elderly (65+)

Health Measure		
In fair or poor health	ns	
Signs of depression (based on 4+ symptoms in 10 point scale)	ns	
Any ADL limitations	ns	
Any IADL limitations	.05	

KEY: ns = not significant, **.05** = statistically significant,

.01 = very statistically significant, **.001** = very highly statistically significant

Green = statistically significantly better than remainder of SEPA

Red = statistically significantly worse than remainder of SEPA



Children

Health Measure	
In fair or poor health	.05
Has a regular source of healthcare	ns
Dental visit in past year (ages 4+)	ns
Overweight or obese (BMI percentile >= 85)	ns

KEY: ns = not significant, **.05** = statistically significant,

.01 = very statistically significant, **.001** = very highly statistically significant

Green = statistically significantly better than remainder of SEPA

Red = statistically significantly worse than remainder of SEPA